Report

2023 TAF TSI IMPLEMENTATION STATUS REPORT OF THE EUROPEAN UNION AGENCY FOR RAILWAYS

	Drafted by	Validated by	Approved by	
Name Mickael Varga		Mickael Varga	Chris Carr	
Position	Project Officer	Project Officer	Head of Unit	
Date 05/07/2024		05/07/2024	05/07/2024	
Signature				

Document History

Version	Date	Comments		
0.1	05/07/2024	1 st draft for the TAF TSI Implementation Cooperation Group (ICG) comments		
0.2	26/08/2024	Inclusion of ICG members' comments (from NCP CH, NCP SK and DG MOVE).		
1.0	29/08/2024	Final release		

Contents

	Abbreviations
	Reference documents
	Reference legislation
	Table of Figures6
1.	EXECUTIVE SUMMARY (Degree of Implementation reporting)
2.	INTRODUCTION10
3.	CONTEXT
4.	PARTICIPATION IN THE 2022 REPORTING SESSION
	Responses to the survey
5.	DATA BASIS FOR EVALUATION
6.	IMPLEMENTATION MONITORING OF TAF TSI FUNCTIONS
	Common Reference Files - Primary Location Codes (IMs)23
	Common Reference Files - Company Code (all companies)24
	Common Interface Implementation (all companies)26
	New Identifiers (all companies)27
	Path Request (IMs and RUs-F)28
	Path Details (IMs and RUs-F)
	Train Ready (IMs and RUs-F)
	Train Running Information (IMs and RUs-F)33
	Train Running Interruption Message (IMs and RUs-F)
	Train Running Forecast (IMs and RUs-F)
	Train Composition Message (IMs and RUs-F)37
	Consignment Note Data (RUs-F)
	Wagon Movement (RUs-F)40
	Shipment ETA (RUs-F)41
	Rolling Stock Reference Database (WKs)42
	Degree of implementation at European level45
7.	IMPLEMENTATION STATUS OF IMS PER COUNTRY
8.	COMMON SECTOR TOOLS
9.	CONCLUSION AND FINDINGS
A	NNEX 1: MEMBERS OF THE IMPLEMENTATION REPORTING GROUP (IRG)
A	NNEX 2: RESPONSES CONTACT LIST 2023
A	NNEX 3: RESPONSES CONTACT LIST 2022

Abbreviations

Abbreviation	Definition
CEF	Connecting Europe Facility
CI	Common Interface
CND	Consignment Note Data
DI	Degree of Implementation
EC	European Commission
ERA	European Union Agency for Railways (also referred to as Agency)
ERFA	European Rail Freight Association
ETA	Estimated Time of Arrival
GCU	General Contract for Use of Wagons
IM	Infrastructure Manager
INEA	Innovation and Networks Executive Agency
JSG	Joint Sector Group
КРІ	Key Performance Indicator
NCP	National Contact Point
NAE	National Allocation Entity
PLC	Primary Location Code
PM ²	Official Project Management Methodology of the European Commission
RailData	International organisation of European cargo Railway Undertakings. It is established as special group of the International Union of Railways (UIC)
RNE	Rail Net Europe
RSRD	Rolling Stock Reference Database
RSRD ²	Rolling Stock Reference Database implementation made by UIP members
RU	Railway Undertaking
RU-F	Freight Railway Undertaking
RU-P	Passenger Railway Undertaking
TAF	Telematics Applications for Freight
TCM	Train Composition Message
NI	New Identifier
TIS	Train Information System developed by RNE
TR	Train Ready

Abbreviation	Definition
TRI	Train Running Information
TRIM	Train Running Interrupted Message
TSI Technical Specification for Interoperability	
UIC Union Internationale des Chemins de fer	
UIP International Union of Wagon Keepers	
WK Wagon Keeper	
WM	Wagon Movement

Reference documents

Ref. N°	Title	Reference	Version
(1)	TAF-TSI Master Plan	TAF Master Plan – v4.0	17.01.2013
(2)	NOTE TO ERA EXECUTIVE DIRECTOR: Assessment of TAF TSI implementation by the European Railway Agency	Ref. Ares(2014)1706338	26.05.2014
(3)	ERA TAF TSI Implementation Cooperation Group held on 9 th March 2022	Minutes	9.03.2022

Reference legislation

Ref. N° [1]	Document Reference Left blank intentionally	Title	Last Issue
[2]	TAF TSI Regulation No 1305/2014	Commission Regulation (EU) No 1305/2014 of 11 December 2014 on the technical specification for interoperability relating to the telematics applications for freight subsystem of the rail system in the European Union and repealing the Regulation (EC) No 62/2006. Amended by the Commission Implementing Regulation (EU) 2021/541 of 26 March 2021.	26.03.2021

Ref. N°	Document Reference	Title	Last Issue
[3]	Corridor Regulation N° 913/2010	Regulation (EU) No 913/2010 of the European Parliament and of the Council of 22 September 2010 concerning a European rail network for competitive freight	22.09.2010
[4]	CEF Regulation	Regulation (EU) 2021/1153 of the European Parliament and of the Council of 7 July 2021 establishing the Connecting Europe Facility and repealing Regulations (EU) No 1316/2013 and (EU) No 283/2014	14.07.2021

Table of Figures

Diagram 1: Agency TAF TSI Implementation Cooperation Group process.	.11
Diagram 2: Reporting periods	.12
Diagram 3: TAF/TAP TSI functions as reported per type of company	.13
Diagram 4: PM2 project lifecycle.	.16
Diagram 5: Evolution of participation over time	.18
Diagram 6: Evolution of response rate over time	.19
Diagram 7: Number of responses per country	.19
Diagram 8: Evolution of responses per country	.20
Diagram 9: Evolution of participating per company type over time	.21
Diagram 10: Number of types of company per reporting session	.22
Diagram 11: Number of types of company per reporting session	.22
Diagram 12: Common Reference Files - Primary Location Codes (PLC)	.23
Diagram 13: Evolution of responses and implementation for PLC	
Diagram 14: Common Reference Files - Company Codes (CC)	.24
Diagram 15: Evolution of responses and implementation for Company Codes	.25
Diagram 16: Alphanumeric Company Codes (CC)	.25
Diagram 17: Evolution of capability to process alphanumeric codes (CC)	.26
Diagram 18: Common Reference Files - Common Interface (CI)	
Diagram 19: Evolution of responses and implementation for Common Interface	.27
Diagram 20: New Identifiers (NI)	.28
Diagram 21: Evolution of responses and implementation for New Identifiers	.28
Diagram 22: Path Request (PR)	
Diagram 23: Evolution of responses and implementation for Path Request	.29
Diagram 24: Path Details (PD)	
Diagram 25: Evolution of responses and implementation for Path Details	
Diagram 26: Train Ready (TR)	.32
Diagram 27: Train Ready (TR)	.32
Diagram 28: Evolution of responses and implementation for Train Ready	
Diagram 29: Train Running Information (TRI)	.34
Diagram 30: Evolution of responses and implementation for Train Running Information	.34
Diagram 31: Train Running Interruption Message (TRIM)	.35
Diagram 32: Evolution of responses and implementation for Train Running Interruption	
Message	.35
Diagram 33: Train Running Forecast (TRF)	.36
Diagram 34: Evolution of responses and implementation for Train Running Forecast	.37
Diagram 35: Train Composition Message (TCM)	.38
Diagram 36: Evolution of responses and implementation for Train Composition Message	
(TCM)	
Diagram 37: Consignment Note Data (CND)	
Diagram 38: Evolution of responses and implementation for Consignment Note Data	
(CND)	.39
Diagram 39: Wagon Movement (WM)	
Diagram 40: Evolution of responses and implementation for Wagon Movement (WM)	
Diagram 41: Shipment ETA	

Diagram 42: Evolution of responses and implementation for Shipment ETA	41
Diagram 43: Rolling Stock Reference Database	
Diagram 44: Evolution of responses and implementation for RSRD	43
Diagram 45: Reasons for not starting implementation of TAF/TAP TSI functions	
Diagram 46: TAF/TAP functions with reasons for not starting implementation	44
Diagram 47: Evolution of insufficient awareness of TAF/TAP requirements	45
Diagram 48: Reported DI for IM functions (planning)	46
Diagram 49: Reported DI for IM functions (operation)	46
Diagram 50: Reported DI for RUs-F functions (planning)	47
Diagram 51: Reported DI for RUs-F functions (operation)	47
Diagram 52: Reported DI for WK functions	
Diagram 53: Summary of DI development for TAF TSI	48
Diagram 54: Implementation of PLC of IMs across European countries	50
Diagram 55: Implementation of alphanumeric CC of IMs across European countries	50
Diagram 56: Implementation of CI of IMs across European countries	50
Diagram 57: Implementation of NI of IMs across European countries	51
Diagram 58: Implementation of PR of IMs across European countries	51
Diagram 59: Implementation of PD of IMs across European countries	51
Diagram 60: Implementation of TRI of IMs across European countries	52
Diagram 61: Implementation of TRIM of IMs across European countries	52
Diagram 62: Implementation of TRF of IMs across European countries	53
Diagram 63: Implementation of TR of IMs across European countries	53
Diagram 64: Implementation of TCM of IMs across European countries	53
Diagram 65: Common sector tools in use	55

1. EXECUTIVE SUMMARY (Degree of Implementation reporting)

This TAF TSI implementation report 2023 summarizes the results received via the European rail Joint Sector Group (JSG) Reporting Tool in November/December 2023 and thus shows the status of implementation by the end of 2023.

For this reporting session a total of 873 invitations were sent out and 379 responses were received from 26 countries across Europe, resulting to an overall response rate of 43,4 %.

Together with responses taken from the 2022 reporting session, a total of 446 company responses were taken into consideration, which represents a rise of above 19% and the highest data set ever. Additional responses came mainly from RUs-F and WKs and especially Poland, Germany, Czech Republic, Slovakia, Italy, France, Hungary and Switzerland managed a very high participation.

All TAF TSI functions are included in this 2023 report.

73 questions in 17 question groups is a big amount of questions. But not all companies must answer all questions and could do it now in their native language, as the questionnaire was translated into 19 European languages with the help and support of the National Contact Points and the European rail Joint Sector Group.

Looking at the different TAF TSI functions, the following facts can be observed:

- Most IMs reported to have completed the initial upload of Primary Location Codes on their network. Update, maintenance, and use of codes are not part of this report.
- 394 companies in the reporting are identified by Company Code, which means a small rise for all types of companies compared to the previous reporting session. This number is increasing at constant rate taken in consideration the last four surveys.
- The target implementation date for processing the alphanumeric CC is 2026. Therefore, the progress of the completed projects within all types of companies is still at a low level with 28%. However, this represents already an increment of 34% from the previous year.
- For the Common Interface a slight positive trend is visible for all types of companies.
- The number of all types of companies having introduced New Identifiers is slightly negative

compared to previous years and still on a low level of full implementation.

 The number of IMs and RUs-F having introduced Path Request messages has decreased. 64 companies have replied in the process of implementing this function, but it is necessary to further investigate the data comparing the subjects' replies from previous report. Considering the increase on responses (especially RU_F), it is expected to have at least a stable implementation.

- As the Path Request function, the implementation of the Path Details function has a negative trend mostly due to the RU-F replies.
- 2/3 of the companies reported not implementing Train Ready messages based on TAF/TAP standard but using domestic solutions. 46 RUs-F reported complete implementation of the function whilst the figure on 2022 report was 51.
- The Train Running Information is widely used in operations management; however, RUs-F report a lower implementation as in previous reporting. In addition, 35 companies which have not yet complete implementation use the Train Information System (TIS) a common sector tool managed by RNE.
- The Train Running Interruption Message has a positive trend on IMs and RUs-F implementation but still a low level of implementation.
- Implementation of Train Running Forecast is still on a low level with a slight positive trend for RUsF.
- Implementation of Train Composition Message is stable with a slight negative trend for RUs-F.
- With 227 company feedback 52 report already full implementation of the Consignment Note Data function.
- 38 companies report complete implementation for the TAF Wagon Movement messages showing a negative evolution respect previous campaign even if the responses had increased.
- Shipment ETA function is reported to be finished by 39 companies despite higher participation (+4%) in the current reporting session.
- Quite steady is the number WKs fulfil the Rolling Stock Reference
 Database functionality via the common sector tool RSRD2. There are 114
 WKs having RSRD in production by the end of 2023.
- The feedback from companies about reasons for not yet started the implementation of TAF TSI has increased from 1336 to 1442, with only very little shift between the reasons. Dedicated information sessions should be initiated as a mitigation measure. ERA should indicate NCPs those companies in their respective countries to support the raise of awareness of TAF/TAP requirements.
- Diagram 49 gives a good overview of the development in terms of degree of implementation for the different TAF functions and the different types of companies.
- Information from the companies regarding the usage of common tools are not further investigated and only the company self-declaration for each TAF Function is considered in the reporting.
- When analysing the status of implementation per countries it is remarkable that many IMs with the longest network plan to implement

TSI TAF TAP functions within the next two years, as it can be observed in diagram 54 to 64.

Overall, the 2023 report has had very good feedback in responses for all company types, but the evolution in terms of degree of implementation had fallen in comparison with 2022 report. From 28 TAF TSI functions to be implemented by all company types together, only 5 had developed in a positive way.

The feedback from companies about reasons for not yet started the implementation of TAF TSI has increased from 1336to 1442, with only very little shift between the reasons. Dedicated information sessions should be initiated as a mitigation measure. ERA will indicate NCPs those companies in their respective countries to support the raise of awareness of TAF/TAP requirements.

Overall, the 2023 report has slightly stagnating results as compared to the 2022 report with only little changes in the different functions and only the addition of questions about the implementation of the alphanumeric Company Codes represents a major difference. This stagnating result is linked to the fact that the implementation of a lot of functions has reached a higher degree of implementation in the last years: for this reason it was decided by the ICG to report about their implementation via KPIs.

For the second time in the history of TAF TSI implementation reporting, the European rail Joint Sector Group has 2023 also delivered a Key Performance Indicator (KPI) report. This report (delivered as a separate working document report to EC) includes insights on the most implemented TAF TSI functions, namely

- Primary and Subsidiary Location Codes (PLC/SLC)
- Common Interface Implementation (CI)
- Train Running Information (TRI)
- Train Running Interruption Message (TRIM) NEW
- Consignment Order Message (COM) NEW
- Wagon Movement (WM) -NEW
- Rolling Stock Reference Database (RSRD).

2. INTRODUCTION

This 2023 Implementation Status Report is delivered in accordance with the legal frame provided by the Commission Regulation (EU) No 1305/2014 of 11 December 2014 on the Technical Specification for Interoperability relating to the Telematics Applications for Freight subsystem of the rail system in the European Union and repealing the Regulation (EC) No 62/2006 in force, TAF TSI [2].

In particular, Article 5 of the Regulation [2] attributes to the European Union Agency for Railways, named the Agency along the report, the task to assess and oversee the implementation of the Regulation to determine whether the agreed objectives and deadlines have been achieved and to provide an assessment report to the TAF steering committee. Furthermore, the European Commission (EC) issued a letter on 26.05.2014 (2) describing the tasks expected to be carried out by the Agency for the Assessment of TAF

TSI [2] implementation. In addition, since June 2016 the Agency became the system authority for Telematics. This new role prescribed on article 23 of Regulation (EU) 2016/796 requires the Agency to assist the Commission in the monitoring of deployment of specifications for telematics applications in accordance with relevant TSIs.

Beyond this, this activity meets the Strategic Statement 2 & 3 of the Agency Single Programming Document for 2023-2025. On this basis, the Agency continues to manage the evolution of the TAF TSI within the framework of the Co-operation Group for the Implementation of Telematics Applications for Freight (started 2014). The Co-operation Group performs the following tasks:

- To assess the reports from the sector (provided by companies, NCPs and RBs) about the TAF TSI [2] implementation.
- To use Key Performance Indicators (KPIs) previously agreed between the Agency and the Rail Sector to assess the evolution of the deployment of the system and report twice per year to the European Commission.
- To perform upon request dissemination campaign to NCPs and assist them to follow-up the TAF TSI [2] implementation at national level.

All these activities are performed in close cooperation with the different stakeholders, who will provide implementation reports. The Figure below shows the process allowing the Agency to perform the above listed activities:

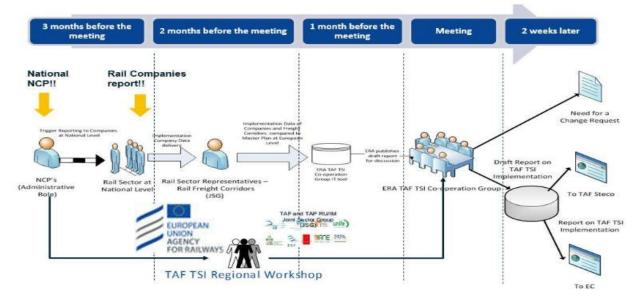


Diagram 1: Agency TAF TSI Implementation Cooperation Group process.

The Agency has to inform the EC about the results of this monitoring and has to advise the EC about the possible changes needed. In a multimodal context, the Agency has to guarantee that any of the actions taken do not create additional obstacles for multimodal environment.

In addition, the effort made by the European rail sector to deploy the TAF TSI [2] system is also supported by the Connecting Europe Facility (CEF¹) [4] programme launched by the European Commission and managed by the CINEA Executive Agency.

The CEF [4] will better mobilise private and public financing and allow for innovative financial instruments such as guarantees and project bonds to gain maximum leverage from this EU funding injection at it's a financial tool at disposal of all the companies implementing TAF TSI [2] regulation.

This report summarised the results received via the JSG Reporting Tool² during the 2023 reporting session lasting from 13 November 2023 to 08 December 2023 and thus shows the status of implementation by 31 December 2023. Diagrams in the following chapters of this report show results per RU/IM function summarised in an anonymous way³.

Report session	Reporting period	Number of questions⁵
1 st Report	01.07.2014 - 31.12.2014	21
2 nd Report	01.01.2015 - 30.06.2015	40
3 rd Report	01.07.2015 - 31.12.2015	42
4 th Report	01.01.2016 - 30.06.2016	53
5 th Report	01.07.2016 - 31.12.2016	57
6 th Report TAF/1 st Report TAP	01.01.2017 - 30.06.2017	91
7 th Report TAF/2 nd Report TAP	01.07.2017 - 31.12.2017	65
8 th Report TAF/3 rd Report TAP	01.01.2018 - 30.06.2018	66
9th Report TAF/4th Report TAP	01.07.2018 - 31.12.2018	59
2019 Report TAF and TAP	01.01.2019 - 31.12.2019	52
2020 Report TAF and TAP	01.01.2020 - 31.12.2020	68
2021 Report TAF and TAP	01.01.2021 - 31.12.2021	68
2022 Report TAF and TAP	01.01.2022 - 31.12.2022	72
2022 Report TAF and TAP	01.01.2023 - 31.12.2023	73

Diagram 2 gives an overview about the history of reporting periods.

Diagram 2: Reporting periods

¹ <u>https://ec.europa.eu/inea/en/connecting-europe-facility</u>

² The JSG uses the tool 'EUSurvey' for collecting the data and managing the survey about TAF and TAP RU/IM implementation. 'EUSurvey' is supported by the European Commission's ISA programme, which promotes interoperability solutions for European public administrations.

³ Please note, the questions in the TAF and TAP RU/IM questionnaire are context specific. The number of questions to be responded, depends on the type of company and is not the total number listed in the Diagram 2.

TAF/TAP TSI functions for RU/IM communication to be implemented/reported per type of company		Type of company				
		IM	RU-F	RU-P	WK	AB
tion	Primary Location Codes (PLC)	Х				
TAF/TAP TSI function	Company Code (CC)	Х	х	х	Х	Х
P TSI	Common Interface (CI)	Х	х	х	Х	Х
ιF/TA	New Identifiers (NI)	Х	х	х	Х	Х
ТА	Path Request (PR)	Х	х	х		Х
	Path Details (PD)	Х	х	х		Х
	Train Ready (TR)	Х	х	х		
	Train Running Information (TRI)	Х	Х	х		
	Train Running Interrupted Message (TRIM)	Х	х	х		
	Train Running Forecast (TRF)	Х	х	х		
	Train Composition Message (TCM)	Х	Х			
	Consignment Note Data (CND)		Х			
	Wagon Movement (WM)		Х			
	Shipment ETA (ETA)		Х			
	Rolling Stock Reference Database (RSRD)				Х	

The '2023 TAF/TAP TSI Implementation Report' questionnaire contains seventeen question groups, fifteen of which are about the current implementation of TAF and TAP TSI functions:

Diagram 3: TAF/TAP TSI functions as reported per type of company

Two more general question groups intend to find out the actual situation and intentions of companies:

- Company information
- Common Sector Tools in use

The 2023 questionnaire contains messages of all RU/IM functions mandated by the TAF and TAP TSIs and set out in the TAF and TAP masterplan. The questionnaire was translated into 19 European languages with the help of the NCPs. The participating companies could choose their native language for replying to the survey.

This report was drafted with the kind contribution of the European rail sector's TAF Implementation

Reporting Group (IRG). As a result, it was endorsed at the European rail Joint Sector Group meeting on 29 February 2024 and as such published accordingly. It was presented to the ERA TAF TSI Implementation Cooperation Group on 14 March 2023 (3).

3. CONTEXT

The final version of the TAF-TSI Master Plan (1), establishing the implementation timeline for the Regulation, was submitted to the TAF-TSI Steering Committee, DG MOVE and the Agency on 15th November 2012.

A total of 58 companies, representing over 85% of the total Tonnes and Track Kilometres in Europe responded at that time with their individual plans for implementation. Target dates were set when 80% or more of the respondents indicated a final implementation. The target dates are based on the corresponding TAF-TSI function to be implemented.

An analysis, based on Corridor Regulation N° 913/2010 [3], was also incorporated into this Master Plan (1). As the Corridor Regulation specifically addresses Short Term Path Requests and Train Running Information, these were the only functions included. It should be noted that the TAF-TSI is a supporting tool – and not a prerequisite – for the implementation of Regulation N° 913/2010. Therefore the later date of implementation of the TAF-TSI should have no impact on the implementation of 913/2010.

In order to collect the data and to boost the involvement of the higher possible number of companies, the European Union Agency for Railways has closely worked with the European Rail Sector to set-up the appropriate mechanism to collect the data concerning the deployment of the above mentioned functions. Indeed, the European Rail Sector grouped through the entity Joint Sector Group (JSG) has set-up two IT tools to collect and visualize the data submitted by the European Infrastructure Managers, Railway Undertakings and Wagon Keepers. For this purpose the companies submit their information to the JSG IT tool through a Web service available for all the companies registered. For the time being the **number of registered companies is 873 thanks to the information delivered by the National Contact Points (NCPs)**. Once the data is collected, the raw data is delivered to the Agency.

The scope of the present 2023 report is to inform about the deployment of the TAF functions listed in above Diagram 3.

To have a common approach for all companies' contributors submitting implementation information, a common criterion has been agreed with the representatives of the rail sector at the start of the reporting activities 2015 to assess the degree of deployment of TAF TSI functions. This criterion is based on the standard division in project phases of IT projects defined in the methodology for project management in use at the European Commission (PM²). Assuming that project phases are divisions within a project where extra control is needed to effectively manage the completion of a major deliverable, then it may be ideally assimilated with each of the 12 TAF TSI functions identified in the TAF TSI Master Plan (1) to an individual IT reference implementation project.

Within every individual IT reference implementation project, we use percentages of completion as early indicators to track the progress made each period of one year (n-3, n-2, and n-1, n) over a 4-year time span. This allows detecting delays in the implementation of a particular function.

Therefore, taking into account the above mentioned assumptions, every function implementation may be considered as an individual project to be split in the following reference phases:

- **Initiating Phase**: This phase may comprise those processes performed to define a new project or a new phase of an existing project by obtaining authorization to start the project or phase. This phase includes typically the following activities:
 - Feasibility Study
 - o Business Case
 - o Gathering of Technical and Functional Requirements

These activities may correspond in an "optional" reference implementation to a Degree of Implementation (DI) between 0% and 25% for a particular function. If the DI is achieved at the beginning of the timeframe for the deployment of such a function, ideally deadline minus three years (deadline-3), the implementation of this function can be deemed on time.

- **Planning Phase**: this phase includes typically those activities required to establish the scope of the project, refine the objectives, and define the course of action required to attain the objectives that the project was undertaken to achieve:
 - Resource Planning
 - \circ $\;$ Project Work Planning (Working Break Down Structure) o Migration

Planning o Outsourcing Plan o Risk Management Planning

These activities may correspond in an "optional" reference implementation to a Degree of Implementation (DI) between 25% and 50% for a particular function. If the DI is achieved ideally within the deadline minus two years (deadline-2) period, the implementation of this function could be deemed to be on time.

- **Executing Phase**: this phase may comprise those processes performed to complete the work defined in the project management plan to satisfy the project specifications. This phase includes activities such as:
 - o Procurement
 - o Executing
 - o Testing (User Acceptance and system Integration) o Training and
 - Education

These activities may correspond in an "optional" reference implementation to a Degree of Implementation (DI) between 50% and 100% for a particular function. If the DI is achieved ideally within the deadline minus one year (deadline-1) period, the implementation of this function could be deemed to be on time.

Closing & Production: this phase may comprise those processes performed to finalise all activities across all phases to formally close the project. Therefore, it may include the delivery of the product/service, in the context of the TAF TSI [2] deployment, the delivery of the IT system implementing a particular TAF TSI [2] function moving to production environment. These activities correspond in an "optional" reference implementation to a Degree of Implementation (DI) of 100% for a particular function. If the DI is achieved within the deadline minus ideally one year (deadline-1) period, the implementation of this function could be deemed to be on time. This level of implementation means that the company is capable to use the system in production or is using already the system in production for a particular TAF TSI function.

The above explained phases are summarised in the following Diagram explaining the expected commitment of resources made for every phase of the project.

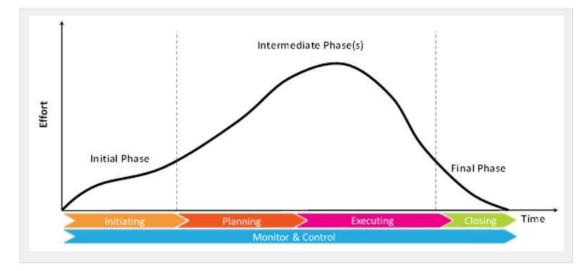


Diagram 4: PM2 project lifecycle.

Nevertheless, the different activities to be developed in the framework of a project to implement a particular TAF TSI [2] function should be adapted to the particular situation in every company. Therefore, every project may be assimilated, on a voluntary basis, to the addition of the four phases aforementioned (Initiating, Planning, Executing and Closing) establishing an optional comparable reference implementation to assess the progress of the implementation per company.

In conclusion, in the context of the Co-operation Group for TAF TSI Implementation there are two ways to report about the implementation of a particular TAF TSI function compared to the TAF TSI Master Plan (1):

- on one hand, companies may declare the final delivery of a particular TAF TSI function within the deadline set out in the TAF TSI Master Plan (1); in this case the implementation of this function will be deemed to be on time, and thus DI = 100%;
- on the other hand, companies may declare the Degree of Implementation (DI) for every function using the optional methodology aforementioned with different phases for the execution of the project. In this case, the declared Degree of Implementation will be colour-coded and displayed as follows:

- Project not launched: No data
- Initiating Phase accomplished: 0% =< DI < 25%.
- Planning Phase accomplished: 25% =< DI < 50%.
- Executing Phase accomplished: 50% =< DI < 100%.
- Closing & Production accomplished: DI = 100%.

4. PARTICIPATION IN THE 2022 REPORTING SESSION Responses to the survey

The number of project managers invited to report about the implementation of the TAF TSI and TAP TSI is shown in diagram 5 together with the number of responses received thereof. Since the last report one year ago, invitations and responses have grown again to a new record high.

The 2023 report includes 295 responses provided via the JSG reporting tool and 84 WKs submitted by UIP using RSRD². After stagnation in the previous period, feedback to the survey grew by 17 % compared to 2022.

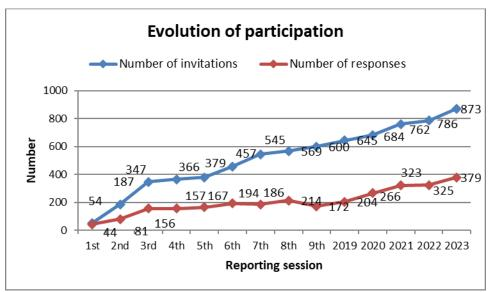


Diagram 5: Evolution of participation over time

Hence, the response rate, calculated as number of responses in relation to number of invitations, has slightly went up to 43,4 % (see diagram 6).

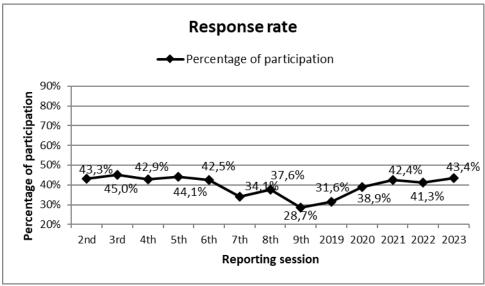


Diagram 6: Evolution of response rate over time

Diagram 7 displays the distribution of all 379 responses per country. The feedback comprises 23 EU Member States plus Serbia, Switzerland, Norway, and Turkey.

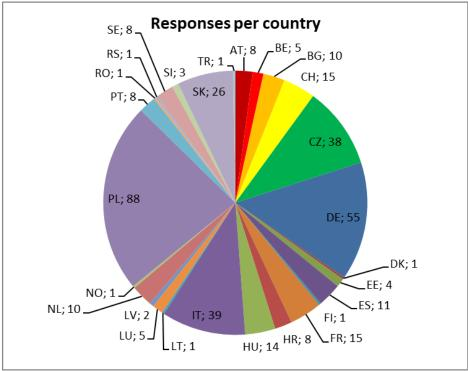


Diagram 7: Number of responses per country

Diagram 8 shows the distribution and the development of responses per country. The total number of responses in the 2023 reporting period is 379, which is 54 more than in the last session.

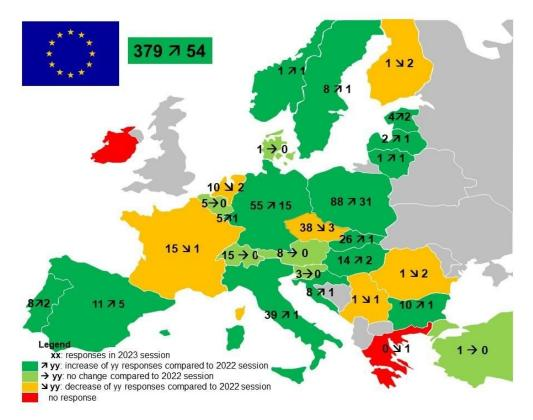


Diagram 8: Evolution of responses per country

Participation per company type

Some companies in this survey have multiple roles, such as RU and WK at the same time. Therefore, the total number of responses displayed in Diagram 5 (379 companies) and listed in Annex 2 is lower than the total number of company types shown in diagram 9 hereafter (446 companies).

Compared to the previous survey, participation shows a growing development for all types of companies.

Annex 2 'Responses contact list 2023' to this report gives a detailed overview about the companies per country having replied to the 2023 session of TAF and TAP TSI implementation monitoring. Please note, that there are entities which have reported on behalf of several companies.

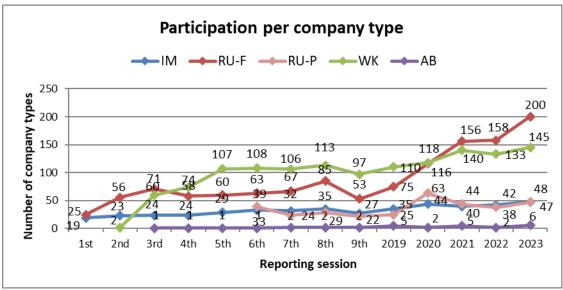


Diagram 9: Evolution of participating per company type over time

5. DATA BASIS FOR EVALUATION

Even if the number of participating ABs has tripled, feedback represents about 1 per cent of the total number of responses. Hence, ABs are not further considered, and 440 types of company remain for evaluating the 2023 data.

To establish a wider sector representation, 60 companies from the previous survey, which have not replied this time, are also taken into consideration. For companies having reported to both surveys, only the company information from the latest session is included.

Diagram 10 displays the total number of types of company (500) with their allocation to the following reporting sessions:

- Companies only reporting to the 2022 reporting session (top with light colour)
- Companies reporting to both 2022 and 2023 reporting session (middle with normal colour)
- New companies reporting to the 2023 reporting session only (bottom with dark colour)

The data included in this report thus represents the data since January 2022.

This time, the number of companies taken over from the last reporting (60) is relatively low while the number of new companies in the present session (136) is relatively high.

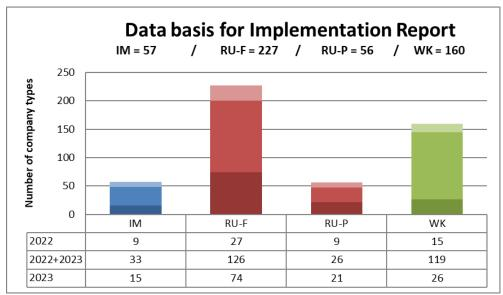


Diagram 10: Number of types of company per reporting session

Annex 3 'Responses contact list 2022' to this report lists the companies per country having replied to the 2022 session of TAF and TAP TSI implementation monitoring and not to the present one.

Since the seventh reporting session by the end of 2017, the data from the previous survey were included in the next reporting session. Diagram 11 displays the total number of companies included in the reporting session as data basis for further evaluation.

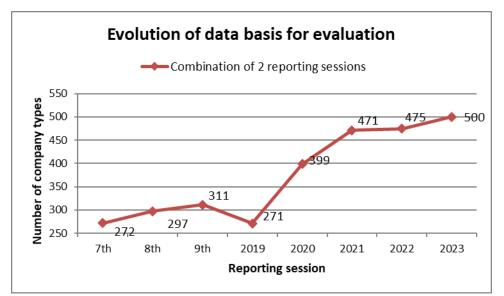


Diagram 11: Number of types of company per reporting session

6. IMPLEMENTATION MONITORING OF TAF TSI FUNCTIONS

Common Reference Files - Primary Location Codes (IMs)

The Target Implementation Milestone for realisation of the Primary Location Code Function (PLC) according to the TAF TSI Masterplan was 2013. This activity corresponds to Primary Location Codes, which must be reported by IMs. Consequently, the following diagram only refers to IMs. Responses refer to initial upload of primary location codes but update and maintenance process and use of codes is a different issue and not part of this report.

Diagram 12 indicates that most IMs reported to have completed the Common Reference Files for locations on their network. However, complete population of PLC is not yet reached. Regarding the level of fulfilment of PLC implementation, diagram 12 shows 34 IMs with complete implementation. 9 out of 57 IMs in the evaluation are considered with data from the previous survey.

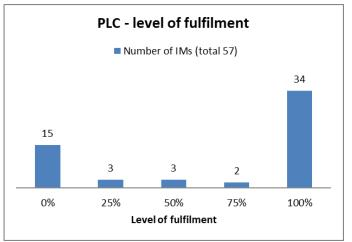


Diagram 12: Common Reference Files - Primary Location Codes (PLC)

Diagram 13 shows a similar situation as in the last reporting year.

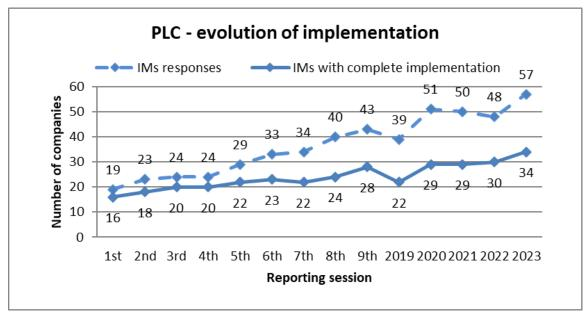


Diagram 13: Evolution of responses and implementation for PLC

Common Reference Files - Company Code (all companies)

The Target Implementation Milestone for realisation of the Company Code Function (CC) according to the TAF TSI Masterplan was 2013.

The bar chart below (diagram 14) is indicating the existence and use of company codes as part of the Common Reference Files for IMs, RUs-F and WKs. For CCs only two predefined percentage steps exist, because either a company does have an own CC or not. Most of companies having replied to the query possess a CC.

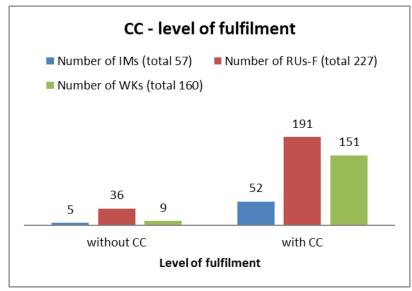


Diagram 14: Common Reference Files - Company Codes (CC)

According to Diagram 15, the number of companies with CCs has increased for all types of companies together with the total number of responses since the survey last year.

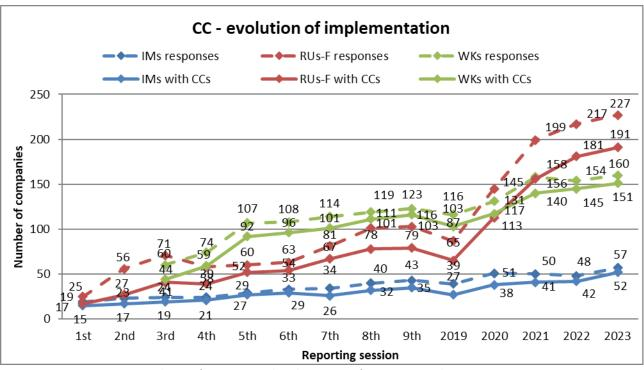


Diagram 15: Evolution of responses and implementation for Company Codes

The legal provisions of the TAF TSI require the use of alphanumeric CCs from 01.01.2026.

Diagram 16 below shows the current status of ability of companies processing alphanumeric CCs in their IT applications. Currently only a minority of companies is capable to do so.

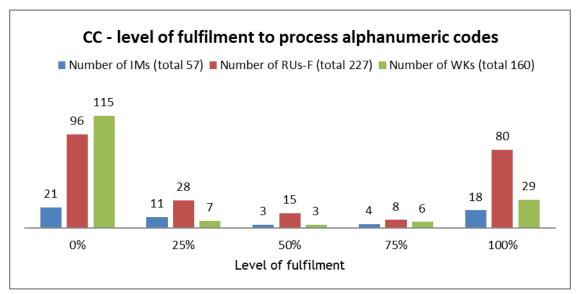


Diagram 16: Alphanumeric Company Codes (CC)

Nevertheless, the ability to process alphanumeric codes has increased compared to last year according to diagram 17.

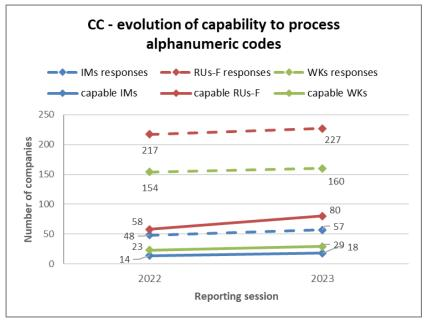


Diagram 17: Evolution of capability to process alphanumeric codes (CC)

In total, 63 companies have provided their VAT number, more than half of which in addition to their CC.

Common Interface Implementation (all companies)

The Target Implementation Milestone for realisation of the Common Interface Function (CI) according to the TAF TSI Masterplan was 2013.

Diagram 18 summarises the feedback related to the availability of CI and shows a difference in level of fulfilment between IMs, RUs-F and WKs. The CI is completely implemented by 23 IMs, 78 RUs-F and 31 WKs. RSRD² has not yet implemented the CI. WKs using RSRD² therefore form part of the 25% level.

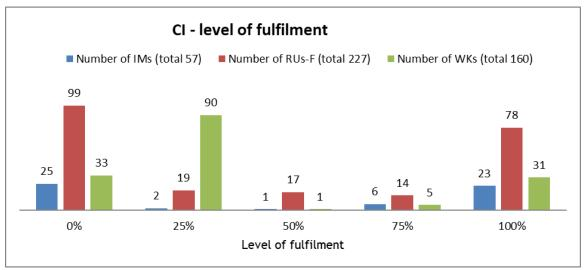


Diagram 18: Common Reference Files - Common Interface (CI)

Diagram 19 shows the development of complete implementation of the CI and the number of responses per company type. There is a positive evolution of CI in production for RUs-F and WKs up to December 2023, while it is negative for IMs.

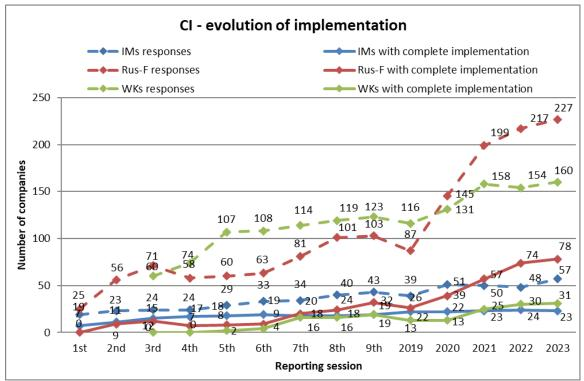


Diagram 19: Evolution of responses and implementation for Common Interface

New Identifiers (all companies)

The Target Implementation Milestone for realisation of the New Identifiers (NI) according to the TAF TSI Masterplan was 2020.

The bar chart below (diagram 20) illustrates most companies not having yet implemented the NI function.

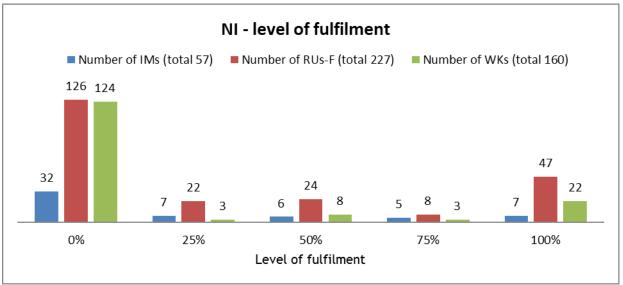


Diagram 20: New Identifiers (NI)

The number of all types of companies having introduced NIs is more or less stable since 2022 according to diagram 21.

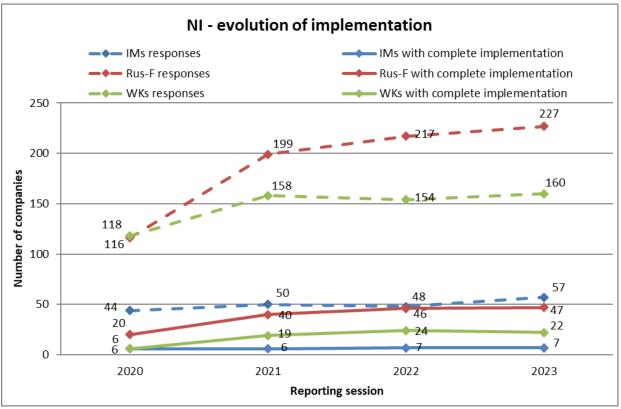


Diagram 21: Evolution of responses and implementation for New Identifiers

Path Request (IMs and RUs-F)

The Target Implementation Milestone for realisation of the Path Request (PR) according to the TAF TSI Masterplan was 2017.

The level of fulfilment of diagram 22 shows 12 IMs and 52 RUs-F with 100% implementation of the PR message. In addition, 50 companies which do not have fully implemented PR declared to use PCS according to their feedback to the survey.

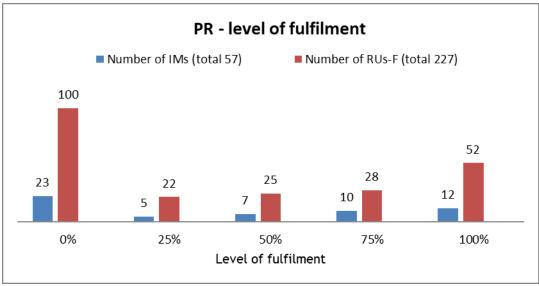


Diagram 22: Path Request (PR)

The number of IMs and RUs-F having introduced PR messages shows a negative trend according to diagram 23.

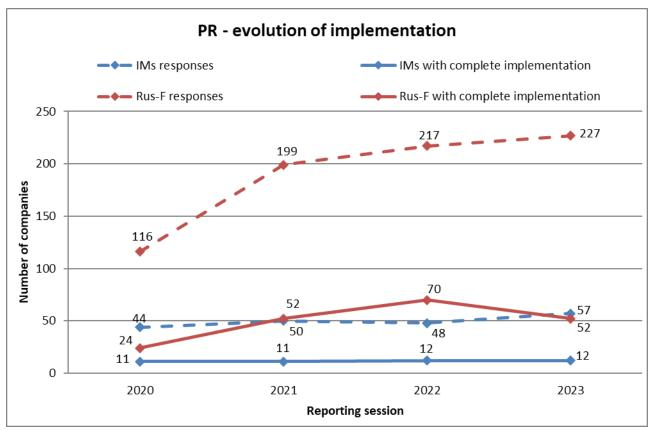


Diagram 23: Evolution of responses and implementation for Path Request

Path Details (IMs and RUs-F)

The Target Implementation Milestone for realisation of the Path Details (PD) according to the TAF TSI Masterplan was 2017.

The level of fulfilment of diagram 24 shows 16 IMs and 61 RUs-F with 100% implementation of the PD message.

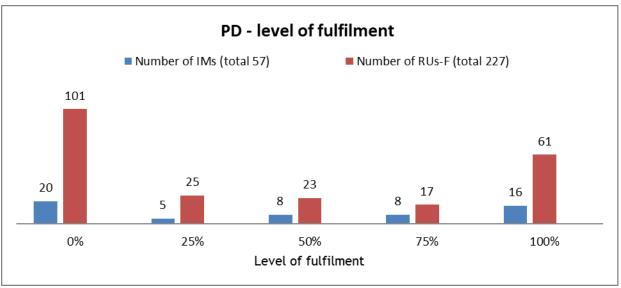


Diagram 24: Path Details (PD)

The number of IMs having introduced PD messages has increased according to diagram 25. In contrast, the number of RUs-F has declined.

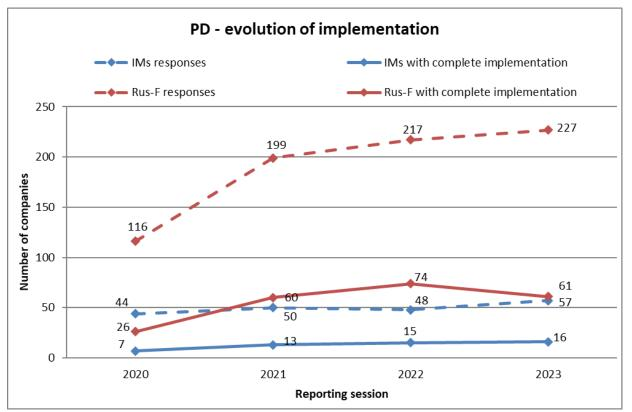


Diagram 25: Evolution of responses and implementation for Path Details

Train Ready (IMs and RUs-F)

The Target Implementation Milestone for realisation of the Train Ready Message (TR) according to the TAF TSI Masterplan was 2019.

About one third of IMs and RUs-F stated implementing the Train Ready function using the respective TAF message, which is like the previous reporting period (diagram 26). Companies using other means of implementation in accordance with the TSIs remain out of consideration.

Regardless of the different participation in the 2022 survey, the share of TAF/TAP messages for TR implementation remains quite similar.

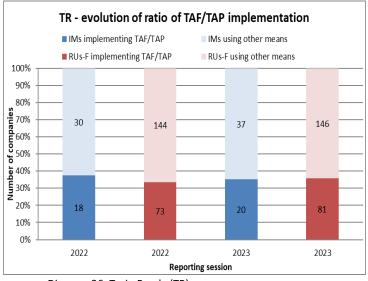


Diagram 26: Train Ready (TR)

The level of fulfilment of diagram 27 shows 8 IMs and 46 RUs-F with 100% implementation of the TR message.

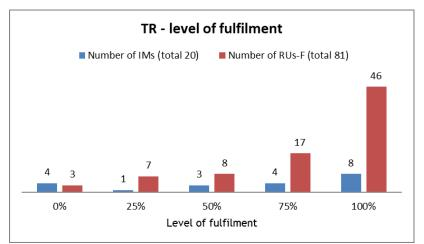


Diagram 27: Train Ready (TR)

The development of complete implementation and the number of responses per company type of the TAF message TR since 2019, when it was reported for the first time, is shown in diagram 28. There is a opposing evolution of TR in production for IMs and RUs-F up to December 2023.

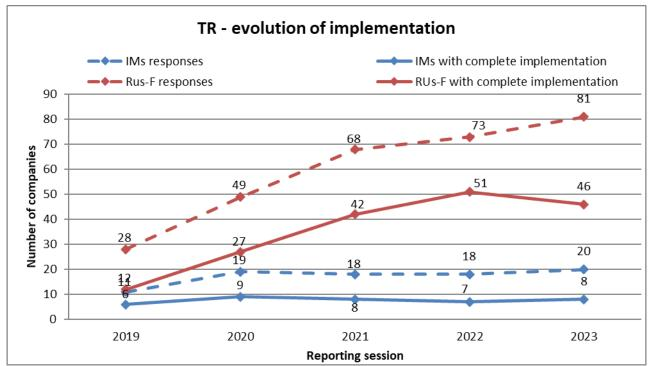


Diagram 28: Evolution of responses and implementation for Train Ready

Train Running Information (IMs and RUs-F)

The Target Implementation Milestone for realisation of the Train Running Information message (TRI) according to the TAF TSI Masterplan was end of 2017. This monitoring concerns only one aspect of the TAF

TSI basic parameter 'Train running forecast', the Train Running Information message. The Train

Information System (TIS) is a common sector tool managed by RNE. Messages sent by IMs to TIS or messages received by RUs from TIS through traditional interfaces are considered as 75 % fulfilment. TAF messages sent or received by Common Interface are counted as 100 % fulfilment.

Diagram 29 indicates 23 IMs and 89 RUs-F with 100 % level of fulfilment. Beyond that, 35 companies which do not have fully implemented TRI declared to use TIS according to their feedback to the survey.

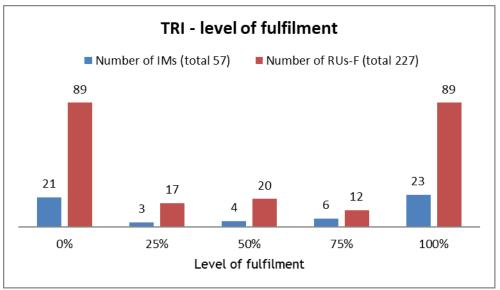


Diagram 29: Train Running Information (TRI)

Regarding diagram 30, the number of RUs-F having implemented completely the TRI decreased in comparison to the previous reporting session at a higher level of participation. For IMs participation and implementation went up.

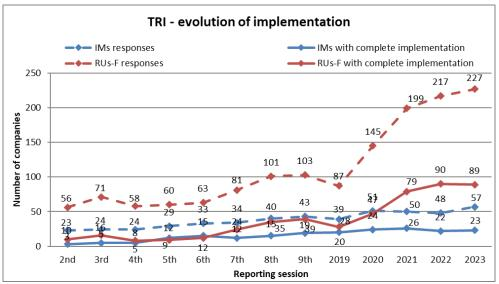


Diagram 30: Evolution of responses and implementation for Train Running Information

Train Running Interruption Message (IMs and RUs-F)

The Target Implementation Milestone for realisation of the Train Running Interruption Message (TRIM) according to the TAF TSI Masterplan was 2019.

The level of fulfilment of diagram 31 shows 15 IMs and 58 RUs-F with complete implementation of the TRIM message. However, most companies have not yet started implementation.

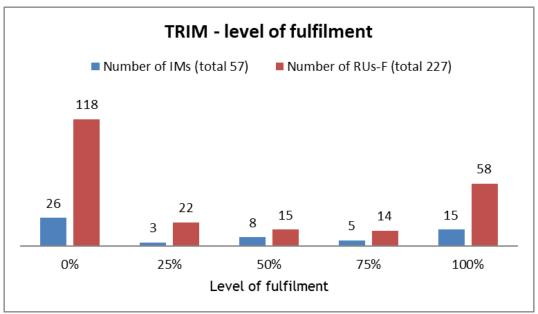


Diagram 31: Train Running Interruption Message (TRIM)

Diagram 32 indicates a positive evolution of implementation for TRIM at a relative low level compared to the number of participating companies.

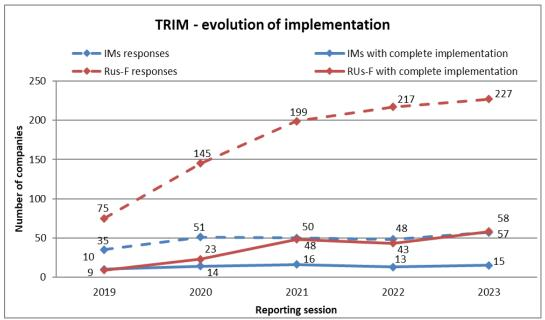


Diagram 32: Evolution of responses and implementation for Train Running Interruption Message

Train Running Forecast (IMs and RUs-F)

The Target Implementation Milestone for realisation of the Train Running Forecast (TRF) according to the TAF TSI Masterplan was 2017.

TRF is reported to be fully implemented end of 2022 by 16 IMs and 58 RUs-F.

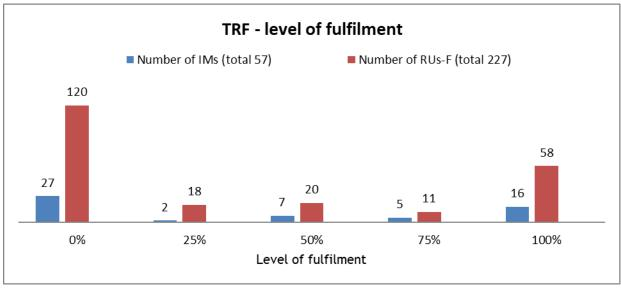


Diagram 33: Train Running Forecast (TRF)

Following a higher participation of IMs and RUs-F, complete implementation of the TRF function also shows a higher level than the previous year.

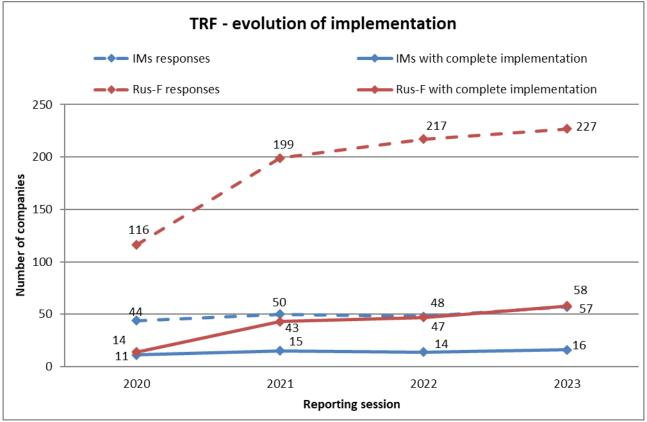


Diagram 34: Evolution of responses and implementation for Train Running Forecast

Train Composition Message (IMs and RUs-F)

The Target Implementation Milestone for realisation of the Train Composition Message (TCM) as part of the Train Preparation Function according to the TAF TSI Masterplan was end of 2018. TCM is mandatory to be sent by RUs-F. However, implementation by IMs is also reported, because the message is sometimes required via the Network Statement.

19 IMs and 88 RUs-F have implemented TCM completely.

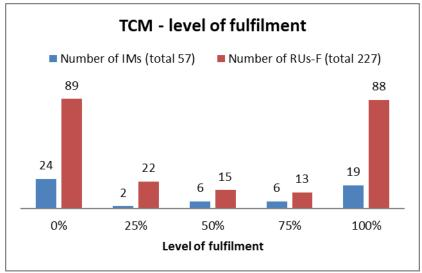


Diagram 35: Train Composition Message (TCM)

Figures show an increase for IMs and decrease for RUs-F in terms of complete implementation of TCM since last reporting session. 88 RUs-F out of 227 which replied to the survey have completely implemented the TCM while 19 out of 57 IMs have finished their duty.

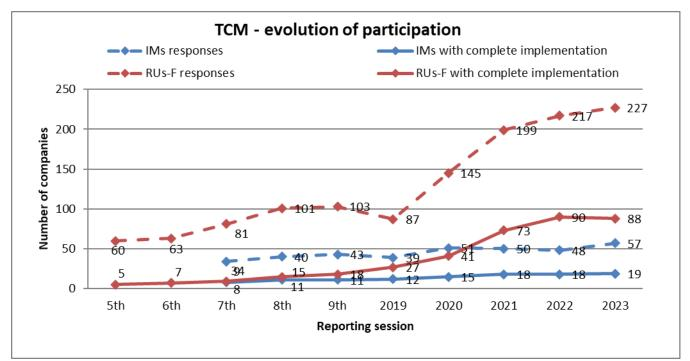


Diagram 36: Evolution of responses and implementation for Train Composition Message (TCM)

Consignment Note Data (RUs-F)

The Target Implementation Milestone for realisation of the Consignment Note Data function (CND) according to the TAF TSI Masterplan was end of 2017.

ORFEUS (Open Rail Freight EDI User System) is a common sector tool managed by Raildata, which allows to exchange consignment data.

Diagram 37 indicates 52 RUs-F out of 227 having finished implementation of CND. Besides, 23 companies declared in the questionnaire using ORFEUS, but 10 of them not having implemented CND completely.

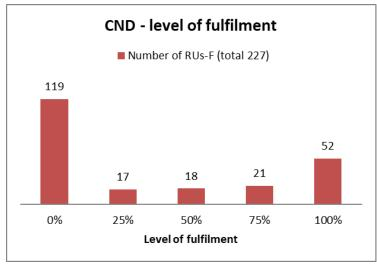


Diagram 37: Consignment Note Data (CND)

The evolution of responses increases, while the evolution of implementation for CND decreases quite significantly for 2023 (diagram 38).

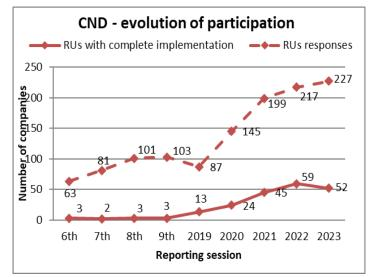


Diagram 38: Evolution of responses and implementation for Consignment Note Data (CND)

Wagon Movement (RUs-F)

The Target Implementation Milestone for realisation of the Wagon Movement function (WM) according to the TAF TSI Masterplan was end of 2016.

The common sector tool ISR ensures exchange of movement information for wagons in international traffic through a central platform.

Responses to this questionnaire indicate 38 RUs-F having completed the WM function from a total of 227 companies. Moreover, 19 RUs-F declared using the Common Sector Tool ISR, out of which 11 companies did not have implemented WM completely.

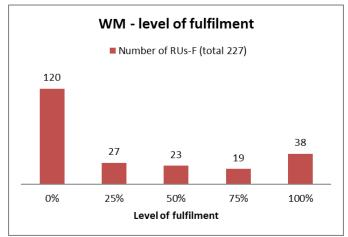


Diagram 39: Wagon Movement (WM)

The implementation for WM shows a significant negative evolution for 2023 (diagram 40).

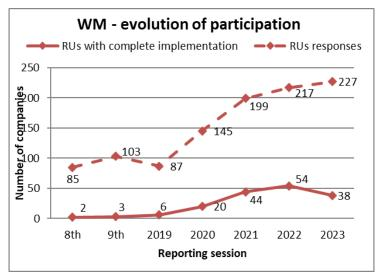


Diagram 40: Evolution of responses and implementation for Wagon Movement (WM)

Shipment ETA (RUs-F)

The Target Implementation Milestone for realisation of the Shipment ETA function (ETA) according to the TAF TSI Masterplan was 2018.

The 'Shipment ETA' function (ETA) is relevant for RUs-F only. Even if there are several IMs that will realise this function on behalf of their customers, they are not considered in the present report.

39 RUs-F out of a total of 227 RUs-F declare to have implemented this function by the end of 2023 is shown in diagram 41.

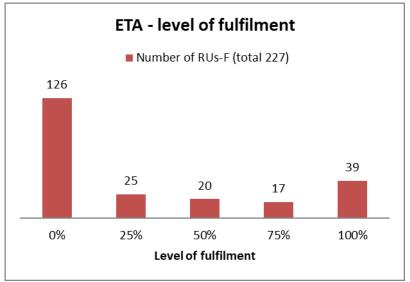


Diagram 41: Shipment ETA

Despite increased participation in the survey, the number of companies having implemented the ETAfunction has fallen in 2023 according to diagram 42.

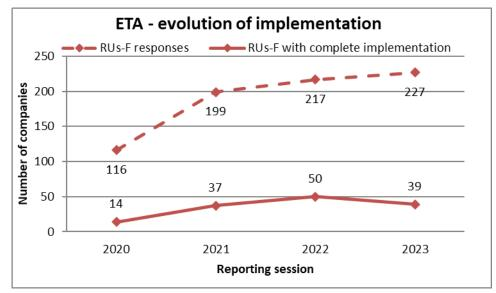


Diagram 42: Evolution of responses and implementation for Shipment ETA

Rolling Stock Reference Database (WKs)

The Target Implementation Milestone for realisation of the RSRD function according to the TAF TSI Masterplan was 2015.

The 'Rolling Stock Reference Database' function (RSRD) is relevant for companies which keep wagons. Those companies might at the same time also be RUs or IMs.

Many companies intend fulfilling this functionality in a collaborative way via the common sector tool RSRD². Information delivered by UIP for RSRD² means 100% of fulfilment. 116 WKs have implemented this function, out of which 80 WKs thanks to RSRD².

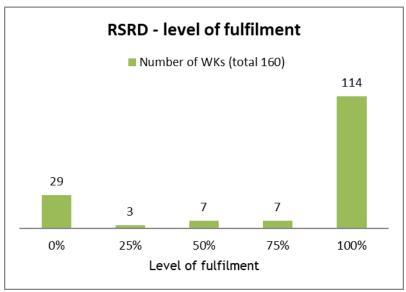


Diagram 43: Rolling Stock Reference Database

Despite higher participation to the survey, the evolution of implementation fall off compared to the previous report (see diagram 44).

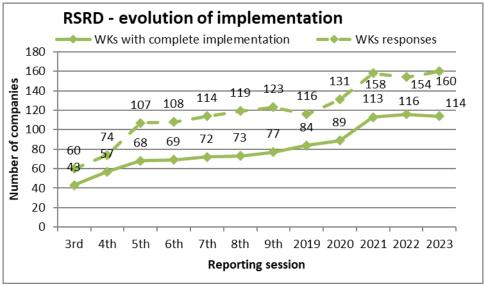


Diagram 44: Evolution of responses and implementation for RSRD

Companies could declare in a dedicated answer for each TAF/TAP TSI function one reason why they did not yet start implementing it. Diagram 45 gives a summary of the total number of reasons mentioned in the questionnaire.

Compared to the precious survey, feedback regarding reasons for not implementing went up by about 8 % in total from 1336 reasons in 2022.

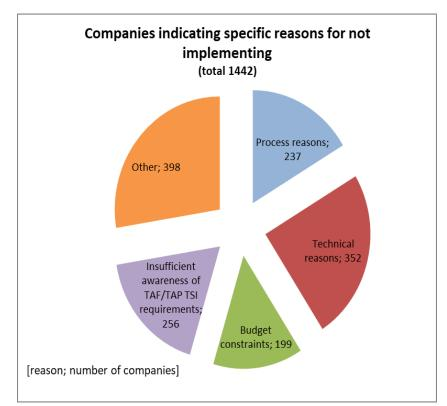


Diagram 45: Reasons for not starting implementation of TAF/TAP TSI functions

Reasons for not starting implementation of TAF/TAP TSI functions

Diagram 46 shows the distribution of the responses to the various TAF/TAP functions. The number indicates how many companies have not yet started implementing this function and gave reasons for not yet doing so.

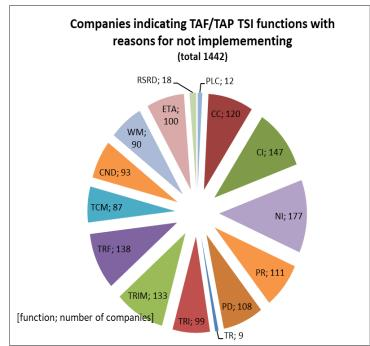


Diagram 46: TAF/TAP functions with reasons for not starting implementation

Diagram 47 gives a closer look to the development of 'Insufficient awareness of TAF/TAP TSI requirements' over time. The percentage given in diagram 47 as a green line, is calculated as the number of companies not being aware about TAF/TAP in relation to all companies giving a reason for not starting to implement. It turns out, that this percentage has fallen since last year to 18% and the absolute number of 256 companies declaring 'Insufficient awareness of TAF/TAP TSI requirements' is below the number of 2020.

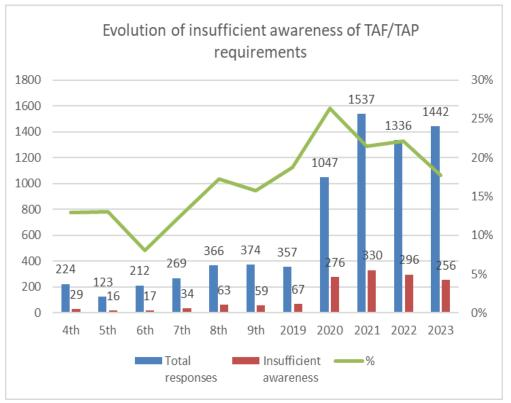


Diagram 47: Evolution of insufficient awareness of TAF/TAP requirements

Degree of implementation at European level

This chapter summarises the development of the Degree of Implementation (DI) at European level for the TAF TSI functions since the beginning of reporting.

The DI in this report is defined as the relation of companies having fully implemented (100 %) the function compared to the companies having replied to this query in %.

Diagrams 48 and 49 show the DI for planning and operation functions to be implemented by IMs. Relative to the last report, implementation of nearly all IM planning and IM operational functions show a negative trend, except for CC and TR.

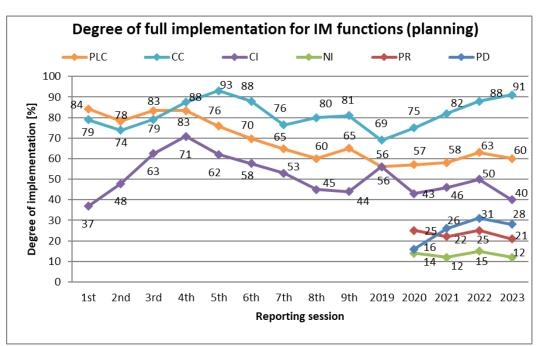


Diagram 48: Reported DI for IM functions (planning)

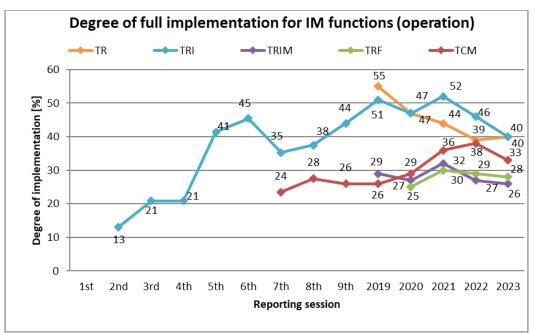


Diagram 49: Reported DI for IM functions (operation)

Diagrams 50 and 51 indicate the evolution of implementation for RUs-F functions. Generally, the proportion of RUs having finished implementation is considerably lower than for IMs.

RUs-F functions for planning and operation show mainly a negative development in terms of degree of full implementation. Exceptions are the CC function for planning and the TRIM and TRF functions for operation.

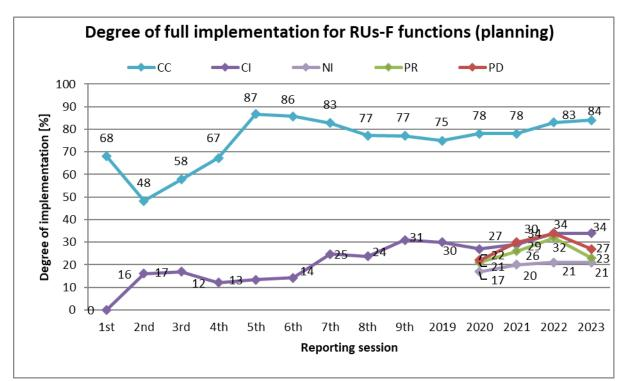


Diagram 50: Reported DI for RUs-F functions (planning)

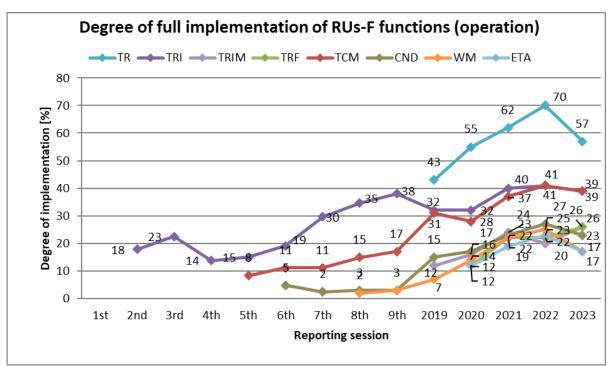


Diagram 51: Reported DI for RUs-F functions (operation)

Diagram 52 shows the reported DIs for the WK functions in the present report. The development of full implementation is unchanged or negative.

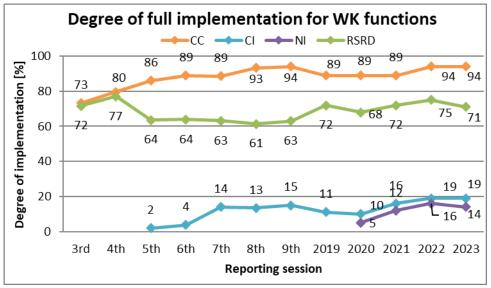


Diagram 52: Reported DI for WK functions

The progress of DI at European level compared to the previous year has developed in completely the opposite direction. For the period 2021 to 2022 the DI for 21 functions in total has gone up while for the current period shown in diagram 53 the DI for 19 functions in total has fallen.

Develo	pment of Degree of Implementation (DI) at European	Type of company			
level si	nce 2022 reporting session	IM	RU-F	WK	
	Primary Location Codes (PLC)	N			
	Company Code (CC)	7	7	→	
	Common Interface (CI)	N	→	→	
	New Identifiers (NI)	N	>	Ľ	
	Path Request (PR)	N	2		
	Path Details (PD)	N	2		
	Train Ready (TR)		2		
	Train Running Information (TRI)	N	2		
	Train Running Interrupted Message (TRIM)	2	7		
_	Train Running Forecast (TRF)	2	7		
ctio	Train Composition Message (TCM)	N	2		
TAF/TAP TSI function	Consignment Note Data (CND)		2		
	Wagon Movement (WM)		2		
	Shipment ETA (ETA)		2		
TAF	Rolling Stock Reference Database (RSRD)			4	

Diagram 53: Summary of DI development for TAF TSI

7. IMPLEMENTATION STATUS OF IMS PER COUNTRY

This chapter gives an impression about the state of implementation of TAF functions by IMs in countries across Europe.

The IMs having the longest network have been taken as relevant for the country. For EU Member States those IMs account for at least 90 % of network share. Consequently, this dominating companies play a major role for implementing RU/IM functions in a country. Once they have decided implementing RU/IM communication via TAF/TAP messages, the respective national railway sector will follow and have to adapt.

European maps indicate the level of implementation separately for each function and the dominating IM of the respective country. Where complete implementation has not yet been reached, current planned end date is made visible by colours.

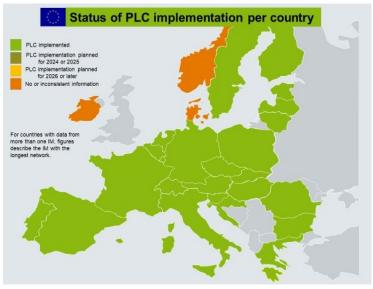


Diagram 54: Implementation of PLC (Primary Location Codes) of IMs across European countries

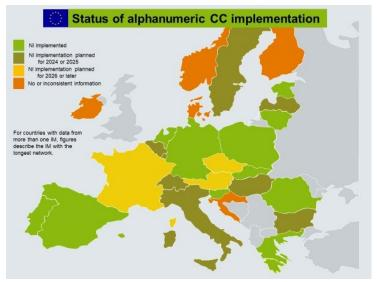


Diagram 55: Implementation of alphanumeric CC (Company Codes) of IMs across European countries

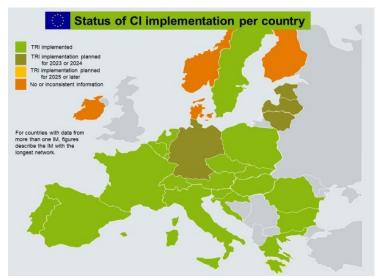


Diagram 56: Implementation of CI (Common Interface) of IMs across European countries

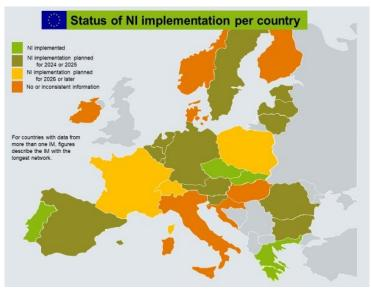


Diagram 57: Implementation of NI (New Identifiers) of IMs across European countries

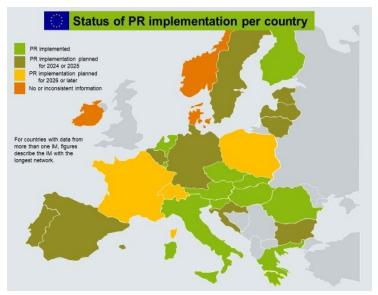


Diagram 58: Implementation of PR (Path Request) of IMs across European countries




Diagram 59: Implementation of PD (Path Details) of IMs across European countries

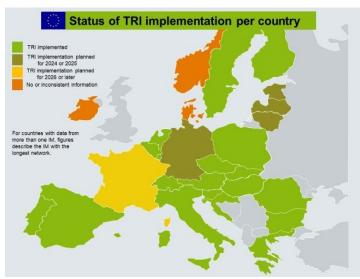


Diagram 60: Implementation of TRI (Train Running Inormation) of IMs across European countries

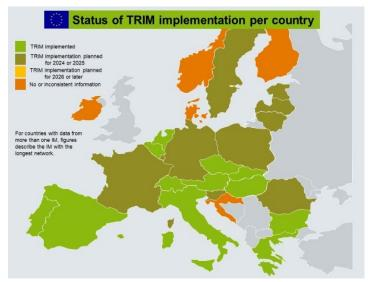


Diagram 61: Implementation of TRIM (Train Running Interrupted Message) of IMs across European countries

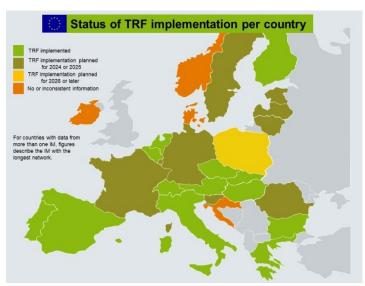


Diagram 62: Implementation of TRF (Train Running Forcast) of IMs across European countries

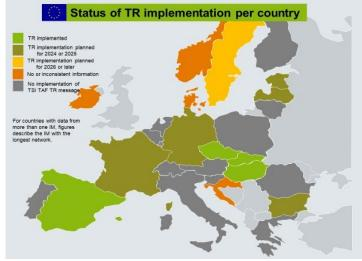


Diagram 63: Implementation of TR (Train ready) of IMs across European countries

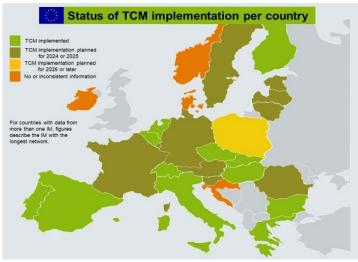


Diagram 64: Implementation of TCM (Train Composition Message) of IMs across European countries

8. COMMON SECTOR TOOLS

Participants of the questionnaire could select all common sector tools in use to meet some specific requirements of the TAF/TAP TSI.

The number of companies having indicated using such tools has been relatively stable with 790. The summary shown in diagram 65 does not contain companies declaring not to use any tool (154 nominations).

Decrease of use of common sector tools relative to 2022 is at 2 %.

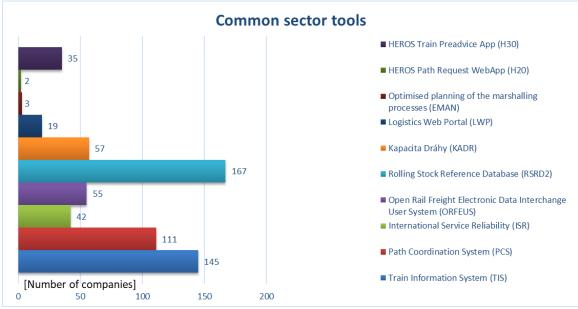


Diagram 65: Common sector tools in use

RSRD² and TIS both stay the most used Common Sector Tools for TAF TSI functions.

9. CONCLUSION AND FINDINGS

The 2023 reporting session can be described as successful with the highest number of invitations (+87) and the highest number of responses (+54). As always, the number of companies having responded to the 2023 questionnaire is significantly lower than the number of companies having been invited. The response rate of over 43 % of the current reporting session is quite a good rate regarding the high number of invitations.

There might be different reasons for this positive fact:

- Most companies can select to answer the questionnaire in their native language
- Reduction of the survey frequency to once a year
- Higher awareness of the regulation due to new EU subsidies in the CEF calls.

The inclusion of data from the previous reporting session has proved its worth to have a more complete view of the company's feedback and of the current level of implementation.

The maps showing the implementation of some functions indicate that many IM's plan the implementation of function in the next two years.

The degree of implementation (DI) as set out in diagrams 48 to 52 of this report is calculated from the responses to the questionnaire. If companies not having responded would be also taken into calculation, the degree of implementation would drop off.

To have a better overview for DI, functions were split in planning and operation showing 11 functions for IM, 13 functions for RU and 4 functions for WK.

The DI for the different TAF functions in the present report shows generally a mixed development:

- negative trends for IM planning functions except CC
- negative trends for IM operation functions except TR
- stable trends for all RUs-F planning functions except for PR and PD (negative)
- negative trends for all RUs-F operation functions except for TRIM and TRF (positive)
- negative trends for all WK function except CC and CI (unchanged) .

For some TAF TSI functions there is a strong need to precisely define the compliance with TAF TSI regulation. For example, for the NI, PR and PD functions, companies claim that some requirements and the criteria for fulfilling are still unclear. This task has been initiated from the sector and work is ongoing.

More common sector tools are in use and the common sector tools are used by more companies. RSRD2 and TIS remain the most used common sector tools following feedback to this survey.

Conclusion and findings for the functions where Common Tools are widely used are getting more and more difficult to accomplish, because the responses from the companies are sometimes contradictory and a deep manual verification of the responses is not possible due to lack of resources and time. Improvements in the future KPI reporting will be discussed with the responsible IT-provider.

Last Name	First Name	Company	e-mail
Arms (Chair)	Jan-Christian	DB AG	jan-christian.arms@deutschebahn.com
Achermann	Rudolf	SBB	rudolf.achermann@sbb.ch
Heydenreich	Thomas	UIP	rsd@th-heydenreich.de
Maglajlic	Seid	FTE	sma@interconnective.at
Massari	Filippo	RFI	<u>f.massari@rfi.it</u>
Matheau	Franck	SNCF	franck.matheau@sncf.fr
Möllmann	Jan	DB AG	jan.moellmann@deutschebahn.com
Enno	Wiebe	CER	enno.wiebe@cer.be
Paul	Michael	DB Systel	michael.mi.paul@deutschebahn.com
Stefanovic	Vojkan	RNE	Vojkan.stefanovic@rne.eu
Stahl	Josef	RNE	josef.stahl@rne.eu
Weber	Christian	SNCF	christian.weber@sncf.fr

ANNEX 1: MEMBERS OF THE IMPLEMENTATION REPORTING GROUP (IRG)

ANNEX 2: RESPONSES CONTACT LIST 2023

Nr.	Member State	Type of Company	Company name	Reporting Entity
1	AT	IM	ÖBB-Infrastruktur AG	
2	AT	IM	Steiermärkische Landesbahnen	
3	AT	IM, RU-P	Raab Ödenburg Ebenfurter Eisenbahn AG	
4	AT	RU-F	DB Cargo Austria	
5	AT	RU-F	LTE Austria GmbH	LTE Slovakia s.r.o.
6	AT	RU-F	LTE Logistik- und Transport-GmbH LTE Holding	LTE Slovakia s.r.o.
7	AT	WK	Felbermayr Transport- und Hebetechnik GmbH & Co KG	
8	AT	WK	waggonservice WSG mbH	
9	BE	IM	Infrabel	
10	BE	RU-F	Crossrail Benelux	
11	BE	WK	Lineas SA/NV	
12	BE	WK	Mosolf Automotive Railway GmbH	
13	BE	WK	Terminal Athus SA	
14	BG	IM	National Railway Infrastructure Company NRIC	
15	BG	RU-F	LTE Bulgaria EOOD	LTE Slovakia s.r.o.
16	BG	RU-F	"ТРАНСПОРТНО СТРОИТЕЛСТВО И ВЪЗСТАНОВЯВАНЕ" ЕАД	
17	BG	RU-F	BDZ TOVARNI PREVOZI EOOD	
18	BG	RU-F	Bulgarian Raiway Company EAD	
19	BG	RU-F	MMIRL	
20	BG	RU-F	Rail Cargo Carrier - Bulgaria EOOD	
21	BG	RU-F	Булмаркет Рейл Карго ЕООД	
22	BG	RU-F	Карго Транс Вагон България АД	
23	BG	RU-F, WK	DB Carco Bulgaria EOOD	
24	СН	IM	BLS-Netz AG	
25	СН	IM	SBB Infrastruktur	
26	СН	RU-F	BLS Cargo AG	
27	СН	RU-F	railCare AG	
28	СН	RU-F	SBB Cargo	
29	СН	RU-F	SBB Cargo International AG	
30	СН	WK	CICA SA	
31	СН	WK	DHL FoodLogistics GmbH	
32	СН	WK	Diversified Investments SA	

34CHWKMITRAG AG35CHWKOsterwalder St. Gallen AG36CHWKSBB Cargo AG37CHWKTRANSWAGGON AG38CHWKVTG Schweiz GmbH39CZIMSpráva železnic, státní organizace40CZIM, ABSART – stavby a rekonstrukce a.s.41CZRU-FDB Cargo Czechia42CZRU-FDB Cargo Czechia43CZRU-FGerhát Train s.r.o.44CZRU-FGerhát Train s.r.o.45CZRU-FLokoTrain s.r.o.46CZRU-FLokoTrain s.r.o.47CZRU-FSLEZSKOMORAVSKÁ DRÁHA a.s.50CZRU-FSUAS Transportation Service s.r.o.51CZRU-F, RU-F, WKČeské dráhy, a.s.53CZRU-F, RU-F, WKČityRail, a.s.54CZRU-F, RU-F,CityRail, a.s.	33	СН	WK	HASTAG (Zürich) AG	
35 CH WK Osterwalder St. Gallen AG Image: Constraint of the system of the syste					
36 CH WK SBB Cargo AG 37 CH WK TRANSWAGGON AG 38 CH WK VTG Schweiz GmbH 39 CZ IM Språva železnic, státní organizace 40 CZ IM, AB SART - stavby a rekonstrukce a.s. 41 CZ IM, RUF, WK ORLEN Unipetrol Doprava, s.r.o. 42 CZ RU-F DB Cargo Czechia 43 CZ RU-F DBV-ITL, s.r.o. 44 CZ RU-F Gerhát Train s.r.o. 45 CZ RU-F LokoTrain s.r.o. 46 CZ RU-F LokoTrain s.r.o. 47 CZ RU-F SLEZSKOMORAVSKÁ DRÁHA a.s. 50 CZ RU-F SLEZSKOMORAVSKÁ DRÁHA a.s. 51 CZ RU-F, SLEZSKOMORAVSKÁ PRÁHA a.s. 52 CZ RU-F, Ketrack Czech s.r.o. 53 CZ RU-F, Ketrack Czech s.r.o. 54 CZ RU-F, Ketrack Czech s.r.o. </td <td></td> <td></td> <td></td> <td></td> <td></td>					
37 CH WK TRANSWAGGON AG 38 CH WK VTG Schweiz GmbH 39 CZ IM Språva železnic, ståtni organizace 40 CZ IM, AB SART – stavby a rekonstrukce a.s. 41 CZ IM, RUF, WK ORLEN Unipetrol Doprava, s.r.o. 42 CZ RU-F DB Cargo Czechia 43 CZ RU-F DB V-ITL, s.r.o. 44 CZ RU-F Gerhát Train s.r.o. 44 CZ RU-F HSL-Logistik s.r.o. 45 CZ RU-F IttoKorian s.r.o. 46 CZ RU-F IttoKorian s.r.o. 47 CZ RU-F IttoKorian s.r.o. 48 CZ RU-F SLEZSKOMORAVSKÁ DRÁHA a.s. 50 CZ RU-F SUSSTransportation Service s.r.o. 51 CZ RU-F, České dráhy, a.s. 52 CZ RU-F, České dráhy, a.s. 53 CZ RU-F, Čurgai, a.s.			WК		
38 CH WK VTG Schweiz GmbH 39 CZ IM Správa železnic, státní organizace 40 CZ IM, AB SART – stavby a rekonstrukce a.s. 41 CZ IM, RUF, WK ORLEN Unipetrol Doprava, s.r.o. 42 CZ RU-F DB Cargo Czechia 43 CZ RU-F BV-FIL, s.r.o. 44 CZ RU-F HSL-Logistik s.r.o. 45 CZ RU-F LokoTrain s.r.o. 46 CZ RU-F LokoTrain s.r.o. 47 CZ RU-F Retrack Czech s.r.o. 48 CZ RU-F SUAS Transportation Service s.r.o. 49 CZ RU-F, SUAS Transportation Service s.r.o. 50 CZ RU-F, České dráhy, a.s. 51 CZ RU-F, České dráhy, a.s. 52 CZ RU-F, ČityRail, a.s. 53 CZ RU-F, ČityRail, a.s. 54 CZ RU-F, ČityC Cargo, a.s. <td>37</td> <td>СН</td> <td>WК</td> <td></td> <td></td>	37	СН	WК		
40 CZ IM, AB SART – stavby a rekonstrukce a.s. 41 CZ IM, RUF, WK ORLEN Unipetrol Doprava, s.r.o.	38	СН	WК	VTG Schweiz GmbH	
40 CZ IM, AB SART – stavby a rekonstrukce a.s. 41 CZ IM, RUF, WK ORLEN Unipetrol Doprava, s.r.o.	39	CZ	IM	Správa železnic, státní organizace	
41 CZ IM, RUF, WK ORLEN Unipetrol Doprava, s.r.o. 42 CZ RU-F DB Cargo Czechia	40	CZ	IM, AB		
43 CZ RU-F DBV-ITL, s.r.o. 44 CZ RU-F Gerhát Train s.r.o. HSL-Logistik s.r.o. 45 CZ RU-F HSL-Logistik s.r.o. HSL-Logistik s.r.o. 46 CZ RU-F LokoTrain s.r.o. LTE Slovakia s.r.o. 47 CZ RU-F LTE Czechia s.r.o. LTE Slovakia s.r.o. 48 CZ RU-F Retrack Czech s.r.o. LTE Slovakia s.r.o. 49 CZ RU-F SLEZSKOMORAVSKÁ DRÁHA a.s. Sterner	41	CZ		ORLEN Unipetrol Doprava, s.r.o.	
44 CZ RU-F Gerhát Train s.r.o. HSL-Logistik s.r.o. 45 CZ RU-F HSL-Logistik s.r.o. HSL-Logistik s.r.o. 46 CZ RU-F LokoTrain s.r.o. LTE Slovakia s.r.o. 47 CZ RU-F LTE Czechia s.r.o. LTE Slovakia s.r.o. 48 CZ RU-F Retrack Czech s.r.o. LTE Slovakia s.r.o. 49 CZ RU-F SLEZSKOMORAVSKÁ DRÁHA a.s. Solo 50 CZ RU-F SUAS Transportation Service s.r.o. Solo 51 CZ RU-F, RU-F, Ku-P, České dráhy, a.s. 51 CZ RU-F, České dráhy, a.s. WK WK 53 CZ RU-F, České dráhy, a.s. PKP CARGO INTERNATIONAL a.s. 54 CZ RU-F, Či Cargo, a.s. PKP CARGO INTERNATIONAL a.s. 55 CZ RU-F, KU GJW Praha spol. s r.o. Solo 57 CZ RU-F, SWIETELSKY Rail CZ s.r.o. So	42	CZ	RU-F	DB Cargo Czechia	
45 CZ RU-F HSL-Logistik s.r.o. HSL-Logistik s.r.o. 46 CZ RU-F LokoTrain s.r.o. LTE LTE Source Source LTE Source Source LTE Source	43	CZ	RU-F	DBV-ITL, s.r.o.	
46 CZ RU-F LokoTrain s.r.o. LTE Czechia s.r.o. 47 CZ RU-F LTE Czechia s.r.o. LTE Slovakia s.r.o. 48 CZ RU-F Retrack Czech s.r.o. LTE Slovakia s.r.o. 49 CZ RU-F SLEZSKOMORAVSKÁ DRÁHA a.s. SLEZSKOMORAVSKÁ DRÁHA a.s. 50 CZ RU-F SUAS Transportation Service s.r.o. SLEZSKOMORAVSKÁ DRÁHA a.s. 51 CZ RU-F, SUAS Transportation Service s.r.o. SLEZSKOMORAVSKÁ DRÁHA a.s. SLEZSKOMORAVSKÁ DRÁHA a.s. 51 CZ RU-F, SUAS Transportation Service s.r.o. SLEZSKOMORAVSKÁ DRÁHA a.s. SLEZSKOMORAVSKÁ DRÁHA a.s. 52 CZ RU-F, SUAS Transportation Service s.r.o. SLEZSKOMORAVSKÁ DRÁHA a.s. SCZ 53 CZ RU-F, KWK České dráhy, a.s. PKP CARGO INTERNATIONAL a.s. PKP CARGO INTERNATIONAL a.s. 54 CZ RU-F, WK ČD Cargo, a.s. SU CZ RU-F, WK SU PY PARASPOL.s r.o. 57 CZ RU-F, WK SWIETELSKY Rail CZ s.r.o. SU PY PARASPOL.S r.o. SU PY PARASPOL.S r.o.	44	CZ	RU-F	Gerhát Train s.r.o.	
47CZRU-FLTE Czechia s.r.o.LTE Slovakia s.r.o.48CZRU-FRetrack Czech s.r.o	45	CZ	RU-F	HSL-Logistik s.r.o.	HSL-Logistik s.r.o.
48CZRU-FRetrack Czech s.r.o.49CZRU-FSLEZSKOMORAVSKÁ DRÁHA a.s.50CZRU-FSUAS Transportation Service s.r.o.51CZRU-F, RU- PMETRANS Rail s.r.o.52CZRU-F, RU-P, WKČeské dráhy, a.s.53CZRU-F, RU-P, WKCityRail, a.s.54CZRU-F, WKAWT ROSCO a.s.55CZRU-F, WKČD Cargo, a.s.56CZRU-F, WKGJW Praha spol. s r.o.57CZRU-F, WKSWIETELSKY Rail CZ s.r.o.58CZRU-F, WKSWIETELSKY Rail CZ s.r.o.59CZRU-PDie Länderbahn CZ s.r.o.60CZRU-PRegiolet ÚK, a.s.61CZWKČeská republika - Správa státních hmotných rezerv	46	CZ	RU-F	LokoTrain s.r.o.	
49CZRU-FSLEZSKOMORAVSKÁ DRÁHA a.s.50CZRU-FSUAS Transportation Service s.r.o.51CZRU-F, RU-P PMETRANS Rail s.r.o.52CZRU-F, RU-P, WKČeské dráhy, a.s.53CZRU-F, RU-P, WKČeské dráhy, a.s.54CZRU-F, WKCityRail, a.s.54CZRU-F, WKAWT ROSCO a.s.55CZRU-F, WKČD Cargo, a.s.56CZRU-F, WKGJW Praha spol. s r.o.57CZRU-F, WKSWIETELSKY Rail CZ s.r.o.58CZRU-F, WKSWIETELSKY Rail CZ s.r.o.59CZRU-PDie Länderbahn CZ s.r.o.60CZRU-PRegioJet ÚK, a.s.61CZWKČeská republika - Správa státních hmotných rezerv	47	CZ	RU-F	LTE Czechia s.r.o.	LTE Slovakia s.r.o.
50CZRU-FSUAS Transportation Service s.r.o.51CZRU-F, RU-P PMETRANS Rail s.r.o.52CZRU-F, RU-P, WKČeské dráhy, a.s.53CZRU-F, RU-P, WKČityRail, a.s.54CZRU-F, WKCityRail, a.s.55CZRU-F, WKAWT ROSCO a.s.56CZRU-F, WKČD Cargo, a.s.57CZRU-F, WKGJW Praha spol. s r.o.58CZRU-F, WKSWIETELSKY Rail CZ s.r.o.59CZRU-PDie Länderbahn CZ s.r.o.60CZRU-PRegioJet ÚK, a.s.61CZWKČeská republika - Správa státních hmotných rezerv	48	CZ	RU-F	Retrack Czech s.r.o.	
51CZRU-F, RU PMETRANS Rail s.r.o.52CZRU-F, RU-P, WKČeské dráhy, a.s.53CZRU-F, RU-P, WKCityRail, a.s.54CZRU-F, WKAWT ROSCO a.s.55CZRU-F, WKČD Cargo, a.s.56CZRU-F, WKGJW Praha spol. s r.o.57CZRU-F, WKSWIETELSKY Rail CZ s.r.o.58CZRU-F, WKSWIETELSKY Rail CZ s.r.o.59CZRU-PDie Länderbahn CZ s.r.o.60CZRU-PRegiolet ÚK, a.s.61CZWKČeská republika - Správa státních hmotných rezerv	49	CZ	RU-F	SLEZSKOMORAVSKÁ DRÁHA a.s.	
51CZPMETRANS Rail s.r.o.52CZRU-F, RU-P, WKČeské dráhy, a.s.53CZRU-F, RU-P, WKCityRail, a.s.54CZRU-F, WKAWT ROSCO a.s.54CZRU-F, WKÁWT ROSCO a.s.55CZRU-F, WKČD Cargo, a.s.56CZRU-F, WKGJW Praha spol. s r.o.57CZRU-F, WKGJW Praha spol. s r.o.58CZRU-F, WKSWIETELSKY Rail CZ s.r.o.59CZRU-PDie Länderbahn CZ s.r.o.60CZRU-PRegioJet ÚK, a.s.61CZWKČeská republika - Správa státních hmotných rezerv	50	CZ	RU-F	SUAS Transportation Service s.r.o.	
52CZRU-P, WKČeské dráhy, a.s.53CZRU-F, RU-P, WKCityRail, a.s.54CZRU-F, WKAWT ROSCO a.s.54CZRU-F, WKAWT ROSCO a.s.55CZRU-F, WKČD Cargo, a.s.56CZRU-F, WKGJW Praha spol. s r.o.57CZRU-F, WKGJW Praha spol. s r.o.58CZRU-F, WKPKP CARGO INTERNATIONAL a.s.59CZRU-F, WKSWIETELSKY Rail CZ s.r.o.60CZRU-PDie Länderbahn CZ s.r.o.61CZWKČeská republika - Správa státních hmotných rezerv	51	CZ		METRANS Rail s.r.o.	
53CZRU-P, WKCityRail, a.s.54CZRU-F, WKAWT ROSCO a.s.PKP CARGO INTERNATIONAL a.s.55CZRU-F, WKČD Cargo, a.s.PKP CARGO INTERNATIONAL a.s.56CZRU-F, WKGJW Praha spol. s r.o.PKP CARGO INTERNATIONAL a.s.57CZRU-F, WKPKP CARGO INTERNATIONAL a.s.PKP CARGO INTERNATIONAL a.s.58CZRU-F, WKSWIETELSKY Rail CZ s.r.o.PKP CARGO INTERNATIONAL a.s.59CZRU-PDie Länderbahn CZ s.r.o.Image: Comparison of the state of the s	52	CZ	RU-P,	České dráhy, a.s.	
54CZWKAWT ROSCO a.s.INTERNATIONAL a.s.55CZRU-F, WKČD Cargo, a.s.INTERNATIONAL a.s.56CZRU-F, WKGJW Praha spol. s r.o.International allow57CZRU-F, WKPKP CARGO INTERNATIONAL a.s.International allow58CZRU-F, WKSWIETELSKY Rail CZ s.r.o.International allow59CZRU-PDie Länderbahn CZ s.r.o.International allow60CZRU-PRegiolet ÚK, a.s.International allow61CZWKČeská republika - Správa státních hmotných rezervInternational allow	53	CZ	RU-P,	CityRail, a.s.	
55CZWKCD Cargo, a.s.56CZRU-F, WKGJW Praha spol. s r.o.57CZRU-F, WKPKP CARGO INTERNATIONAL a.s.58CZRU-F, WKSWIETELSKY Rail CZ s.r.o.59CZRU-PDie Länderbahn CZ s.r.o.60CZRU-PRegioJet ÚK, a.s.61CZWKČeská republika - Správa státních hmotných rezerv	54	CZ	-	AWT ROSCO a.s.	PKP CARGO INTERNATIONAL a.s.
56CZWKGJW Praha spol. s r.o.57CZRU-F, WKPKP CARGO INTERNATIONAL a.s.58CZRU-F, WKSWIETELSKY Rail CZ s.r.o.59CZRU-PDie Länderbahn CZ s.r.o.60CZRU-PRegioJet ÚK, a.s.61CZWKČeská republika - Správa státních hmotných rezerv	55	CZ	-	ČD Cargo, a.s.	
57CZWKPKP CARGO INTERNATIONAL a.s.58CZRU-F, WKSWIETELSKY Rail CZ s.r.o.59CZRU-PDie Länderbahn CZ s.r.o.60CZRU-PRegioJet ÚK, a.s.61CZWKČeská republika - Správa státních hmotných rezerv	56	CZ	-	GJW Praha spol. s r.o.	
58 CZ WK SWIETELSKY Rail CZ s.r.o. 59 CZ RU-P Die Länderbahn CZ s.r.o. 60 CZ RU-P RegioJet ÚK, a.s. 61 CZ WK Česká republika - Správa státních hmotných rezerv	57	CZ		PKP CARGO INTERNATIONAL a.s.	
60 CZ RU-P RegioJet ÚK, a.s. 61 CZ WK Česká republika - Správa státních hmotných rezerv	58	CZ	-	SWIETELSKY Rail CZ s.r.o.	
61 CZ WK Česká republika - Správa státních hmotných rezerv	59	CZ	RU-P	Die Länderbahn CZ s.r.o.	
61 CZ WK rezerv	60	CZ	RU-P	RegioJet ÚK, a.s.	
62 CZ WK Ceskomoravsky cement	61	CZ	WK		
	62	CZ	WK	Ceskomoravsky cement	

63	CZ	WK	EP Cargo Invest	
64	CZ	WК	Ermewa GmbH	
65	67		Felbermayr Transport- und Hebetechnik	
65	CZ	WK	spol.s.r.o.	
66	CZ	WK	Holcim (Česko), a.s.	
67	CZ	WK	Interfracht s.r.o.	
68	CZ	WK	KOS Trading, akciová společnost	
69	CZ	WK	Liberty Ostrava a.s.	
70	CZ	WK	Lovochemie, a.s.	
71	CZ	WK	NH - TRANS, SE	
72	CZ	WK	RYKO PLUS spol. s r.o.	
73	CZ	WK	ŠKODA AUTO a.s.	
74	CZ	WК	Spolek pro chemickou a hutní výrobu, akciová společnost	
75	CZ	WK	V.K.S. Vagon Komerc Speed, spol. s.r.o.	
76	CZ	WK	VÁPENKA VITOŠOV s.r.o.	
77	DE	IM	Bayernhafen GmbH & Co. KG	
78	DE	IM	Duisburger Hafen AG	
79	DE	IM	Häfen und Güterverkehr Köln AG	
80	DE	IM	Hamburg Port Authority	
81	DE	IM	SWEG Schienenwege GmbH	
82	DE	IM, AB	DB Netz AG	
83	DE	IM, RU- F, RU-P	U E F Eisenbahn-Verkehrsgesellschaft mbH	
84	DE	IM, RU-P	Albtal-Verkehrs-Gesellschaft mbH	
85	DE	RU-F	boxXpress.de GmbH	
86	DE	RU-F	DB Cargo BTT GmbH	
87	DE	RU-F	LTE Germany GmbH	LTE Slovakia s.r.o.
88	DE	RU-F	METRANS Rail (Deutschland) GmbH	
89	DE	RU-F	Nordic Rail Service GmbH	
90	DE	RU-F	RBH Logistics GmbH	
91	DE	RU-F	SBB Cargo Deutschland GmbH	SBB Cargo International AG
92	DE	RU-F	TFG Transfracht GmbH	
93	DE	RU-F	VIAS GmbH Transportart Guterverkehr	VIAS GmbH
94	DE	RU-F, WK	DB Cargo AG	
95	DE	RU-P	City-Bahn Chemnitz GmbH	
96	DE	RU-P	DB Fernverkehr AG	
97	DE	RU-P	DB Regio AG	

98	DE	RU-P	FlixTrain GmbH	
99	DE	RU-P	VIAS Passenger	VIAS GmbH
100	DE	WK	Alzchem Trostberg GmbH	
101	DE	WK	Aretz GmbH und Co. KG	
102	DE	WK	ARS Altmann AG	
103	DE	WK	BASF SE	
104	DE	WK	BSAS EisenbahnVerkehrs GmbH & Co.KG	
105	DE	WK	Bundeswehr	
106	DE	WK	Certis Belchim B.V. Railservice	
107	DE	WK	Dortmunder Eisenbahn GmbH	
108	DE	WK	ERR European Rail Rent GmbH	
109	DE	WK	Euro-Waggon GmbH	
110	DE	WK	GATX Rail Austria GmbH	
111	DE	WK	GATX Rail Germany GmbH	
112	DE	WК	ITL Eisenbahngesellschaft mbH	
113	DE	WK	Kombiverkehr Deutsche Gesellschaft für	
115	DE	VVN	kombinierten Güterverkehr mbH & Co. KG	
114	DE	WK	Linde GmbH Gases Division	
115	DE	WK	Logistik Service GmbH	
116	DE	WK	MFD Rail GmbH	
117	DE	WК	On Rail Gesellschaft für Eisenbahnausrüstung und Zubehör mbH	
118	DE	WК	On Rail Gesellschaft für Vermietung und Verwaltung von Eisenbahnwaggons mbH	
119	DE	Wκ	Petrochem Mineralöl-Handels-GmbH	
120	DE	WK	Railco a.s.	
120			Schienenfahrzeuge Export-Import	
121	DE	WK	Handelsgesellschaft mbH - SFH	
122	DE	WK	Schröder & Klaus GmbH & Co. KG	
123	DE	WK	Spedition Kübler GmbH	
124	DE	WK	TRANSWAGGON GmbH	
125	DE	WK	Tyczka Gase GmbH	
126	DE	WΚ	voestalpine Rail Center Königsborn GmbH	
127	DE	WΚ	Vossloh Rail Services Deutschland GmbH	
128	DE	WΚ	VTG Rail Europe GmbH	
129	DE	WΚ	VTG Schweiz GmbH (ex AAE)	
130	DE	WΚ	WASCOSA AG Luzern	
131	DE	WΚ	Zürcher Bau GmbH	
132	DK	IM	Öresundsbro Konsortiet	
133	EE	IM	Edelaraudtee AS	

134	EE	IM, AB	AS Eesti Raudtee	
135	EE	RU-F	AS Operail	
136	EE	RU-F	GoRail AS	
137	ES	IM	ADIF	
138	ES	IM	Línea Figueras Perpignán S.A.	
138	ES	RU-F	Continental Rail, S.A.U.	
139	ES	RU-F	CSP Logitren, S.A.	
140	ES	RU-F	GO TRANSPORT SERVICIOS 2018, S.A.	
141		RU-F		
142	ES		Transfesa Logistics S.A.	
143	ES	RU-F, WK	Renfe Mercancías, S.M.E. S.A.	
144	ES	RU-F, WK	Tracción Raíl	
145	ES	RU-P	Renfe Viajeros SME	
146	ES	WK	CONTINENTAL RAIL, S.A.U.	
147	ES	wк	Sociedad de estudios y explotacion de material auxiliar de transportes S.A.	
148	FI	RU-F	VR-Group Plc	
149	FR	IM	SNCF Réseau	
150	FR	RU-F	Captrain France	
151	FR	RU-F	DB CARGO FRANCE	
152	FR	RU-F	EUROPORTE	
153	FR	RU-F	FRET SNCF SAS	
154	FR	RU-P	SNCF Voyageurs SA	
155	FR	RU-P	Trenitalia France	
156	FR	WК	ATIR-RAIL	
157	FR	WК	CAT France	
158	FR	WК	Ermewa SA	
159	FR	WК	GCA WAGONS	
160	FR	WК	Lotras srl	
161	FR	WК	Millet SAS	
162	FR	WК	SOCOMAC	
163	FR	WК	Transportes Ferroviarios Especiales S.A.	
164	HR	IM	HŽ Infrastruktura d.o.o.	
165	HR	RU-F	Adria Transport Croatia	
166	HR	RU-F	CER Cargo d.o.o.	
167	HR	RU-F	ENNA Transport	
168	HR	RU-F	PRUŽNE GRAĐEVINE d.o.o.	
169	HR	RU-F	Train Hungary subsidiary Zagreb for freight transport service	

170	HR	RU-F, WK	HŽ-Cargo	
171	HR	RU-P	HŽ Putnički prijevoz d.o.o.	
172	HU	AB	VPE	
173	HU	IM	GYSEV Zrt.	
174	HU	IM	MÁV Zrt.	
175	HU	RU-F	CER CO	CER Cargo d.o.o.
176	HU	RU-F	GYSEV CARGO Zrt.	
177	HU	RU-F	LTE Hungária Kft.	LTE Slovakia s.r.o.
178	HU	RU-F	MMV Magyar Magánvasút Zrt.	
179	HU	RU-F	V-Híd Cargo Zrt.	
180	HU	RU-F, WK	PKP CARGO INTERNATIONAL HU Zrt	PKP CARGO INTERNATIONAL a.s.
181	HU	RU-F, WK	Rail Cargo Hungaria Zrt.	
182	HU	RU-P	MÁV-START	
183	HU	WK	GYSEV Cargo Zrt	
184	HU	WK	MÁV FKG Felépítménytartó és Gépjavító Korlátolt Felelősségű Társaság	
185	HU	WK	TOUAX Rail Ltd.	
186	IT	IM	Ferrotramviaria SpA - Divisione Infrastruttura	
187	IT	IM	Ferrovie del Gargano s.r.l.	
188	IT	IM	Ferrovie Emilia Romagna S.r.l.	
189	IT	IM	FERROVIENORD S.p.A.	
190	IT	IM	Infrastrutture Venete	
191	IT	IM	La Ferroviaria Italiana S.p.A.	
192	IT	IM	RETE FERROVIARIA ITALIANA S.p.A.	
193	IT	IM, RUP, WK	FERROVIE UDINE - CIVIDALE SRL	
194	IT	RU-F	CAPTRAIN ITALIA SRL	
195	IT	RU-F	DB Cargo Italia S.r.l.	
196	IT	RU-F	EVM Rail Srl	
197	IT	RU-F	FuoriMuro Impresa Ferroviaria S.r.l.	
198	IT	RU-F	GTS Rail	
199	IT	RU-F	Hupac SpA	
200	IT	RU-F	InRail S.p.A.	
201	IT	RU-F	LTE Italia S.r.l.	LTE Slovakia s.r.o.
202	IT	RU-F	Oceanogate Italia S.r.l.	
203	IT	RU-F	Sangritana SpA	

204	IT	RU-F	SBB Cargo Italia Srl	SBB Cargo International AG
205	IT	RU-F	Trasporti Ferroviari Italiani	
206	IT	RU-F	TX Logistik Transalpine GmbH - Sede Secondaria Italiana	
207	IT	RU-F, RU- P	Ferrotramviaria S.p.A.	
208	IT	RU-F, RU- P	Trasporto Ferroviario Toscano SpA	
209	IT	RU-F, WK	Mercitalia Rail	
210	IT	RU-P	BLS Cargo Italia S.r.l.	
211	IT	RU-P	Busitalia Sita Nord Srl	
212	IT	RU-P	ENTE AUTONOMO VOLTURNO SRL	
213	IT	RU-P	FERROVIE DEL GARGANO SRL	
214	IT	RU-P	Grandi Treni Espressi SpA	
215	IT	RU-P	Sistemi Territoriali SpA	
216	IT	RU-P	Trenitalia S.p.A.	
217	IT	RU-P	Trenitalia tper S.c.a.r.l.	
218	IT	WK	GCF	
219	IT	WK	Giovanni Ambrosetti Auto Logistica S.p.A	
220	IT	WK	LOTRAS S.r.l.	
221	IT	WK	Mercitalia Intermodal S.p.A.	
222	IT	WK	RAILOC SRL	
223	IT	WK	SITFA SpA	
224	IT	WK	Vrail s.r.l.	
225	LT	IM, RUF, RU-P, WK, AB	JSC "Lithuanian Railways"	
226	LU	AB	ACF	
227	LU	IM	CFL terminals s.a.	
228	LU	IM	Société Nationale des Chemins de Fer Luxembourgeois (IM)	
229	LU	RU-F, WK	CFL cargo SA	
230	LU	RU-P	Société Nationale des Chemins de Fer Luxembourgeois (SNCFL)	
231	LV	IM	VAS Latvijas dzelzceļš - LDz	
232	LV	RU-F, WK	SIA LDZ CARGO (LDZ Cargo)	
233	NL	IM	ProRail	
234	NL	RU-F	DB Cargo Nederland N.V.	

235	NL	RU-F	LTE Netherlands BV	LTE Slovakia s.r.o.
236	NL	RU-F	SBB Cargo Deutschland GmbH	SBB Cargo International AG
237	NL	RU-F	VolkerRail	
238	NL	RU-P	Arriva	
239	NL	WК	Eiffage Infra-Rail GmbH	
240	NL	WК	EUROWAGON SP. Z O.O.	
241	NL	wк	Ministerie van Defensie Koninklijke Landmacht Materieellogistiek Commando Land Afdeling Logistiek	
242	NL	WK	RailRelease B.V.	
243	NO	RU-P	OSLO SAS	
244	PL	IM	PKP POLSKIE LINIE KOLEJOWE S.A.	
245	PL	IM, RU-F	ZPMW "POI-Carbon" Sp. z o.o.	
246	PL	IM, RU-P	PKP Szybka Kolej Miejska w Trójmieście Sp. z o. o.	
247	PL	RU-F	BARTER S.A.	
248	PL	RU-F	Captrain Polska Sp. z o.o.	
249	PL	RU-F	CARGO-POWER sp. z o.o.	
250	PL	RU-F	CD Cargo Poland	
251	PL	RU-F	CIECH Cargo Sp.z o.o.	
252	PL	RU-F	CL Cargo Logistics Sp. z o.o.	
253	PL	RU-F	CLIP Intermodal Sp. z o.o.	
254	PL	RU-F	CTL Logistics Sp. z o.o.	
255	PL	RU-F	CTL Północ Sp z o.o.	
256	PL	RU-F	DAB Rail Sp. z o.o.	
257	PL	RU-F	ENEA BIOENERGIA SPÓŁKA Z O.O.	
258	PL	RU-F	Eurasian Railway Carrier Sp. z o.o.	
259	PL	RU-F	Eurotrans Spółka . z o.o.	
260	PL	RU-F	FDM REW Damian Żur	
261	PL	RU-F	Fortis Logistics Group Sp. z o.o.	
262	PL	RU-F	Freightliner PL Sp. z o.o.	
263	PL	RU-F	G&G TRAIN POLSKA SP. Z O. O. SP. K.	
264	PL	RU-F	GB Rail Spółka z ograniczoną odpowiedzialnością	
265	PL	RU-F	HSL Polska	
266	PL	RU-F	IGL SP. Z O.O. SP. K.	
267	PL	RU-F	Inter Cargo Sp. z o.o.	
268	PL	RU-F	IRT Sp. z o.o.	
269	PL	RU-F	Jaxan Rail Sp. z o.o.	

270	PL	RU-F	Kolej Bałtycka S.A.	
270	PL	RU-F	Loko Train s.r.o. Sp. z o.o. Oddział w Polsce	Loko Train s.r.o.
272	PL	RU-F	LOTOS Kolej Sp. z o.o.	
272	PL	RU-F	LTE Polska	LTE Slovakia s.r.o.
274	PL	RU-F	LTE Polska Spółka z o.o.	LTE Slovakia s.r.o.
275	PL	RU-F	LTG Cargo Polska sp. z o.o.	
276	PL	RU-F	METRANS Rail sp. z o.o.	
277	PL	RU-F	NEWAG S.A.	
278	PL	RU-F	OLAVION SP. Z O.O.	
279	PL	RU-F	Orion Rail Logistics Sp. z o.o. Sp. k.	
280	PL	RU-F	OST-west Logistic Poland	
281	PL	RU-F	PCC Intermodal S.A.	
282	PL	RU-F	PGE Energetyka Kolejowa S.A.	
283	PL	RU-F	POL-MIEDŹ TRANS Sp. z o.o.	
284	PL	RU-F	Portos Sawicki i Perz Sp. J.	
285	PL	RU-F	POZ BRUK SP. Z O.O. SP. JAWNA	
286	PL	RU-F	PROTOR GROUP sp. z o.o.	
287	PL	RU-F	Przedsiębiorstwo Napraw i Utrzymania Infrastruktury Kolejowej w Krakowie Sp. z o.o.	
288	PL	RU-F	PUK Kolprem	
289	PL	RU-F	Rail Cargo Carrier - Poland Sp. z o.o.	
290	PL	RU-F	Rail Force One Poland Sp. z o.o.	
291	PL	RU-F	RC Trans Rail Sp. z o.o.	
292	PL	RU-F	Stalserwis Batory Sp. z o.o.	
293	PL	RU-F	Swietelsky Rail Polska Sp. z o.o.	
294	PL	RU-F	T&C Sp. z o.o.	
295	PL	RU-F	Tekol sp. z o.o.	
296	PL	RU-F	TKP Silesia Sp. z o.o. Sp.K.	
297	PL	RU-F	Track Tec Logistics sp. z o.o.	
298	PL	RU-F	Trainspeed Sp. z o.o.	
299	PL	RU-F	Transchem Sp. z o.o.	
300	PL	RU-F, RU- P	CARGO Master Sp. z o.o.	
301	PL	RU-F, RU- P	NKN Usługi Kolejowe Sp. z o.o.	
302	PL	RU-F, RU- P	RailTrans Poland sp.z o.o. sp.k.	
303	PL	RU-F, WK	Budimex Kolejnictwo S.A.	

304	PL	RU-F, WK	CEMET S.A.	
305	PL	RU-F, WK	Db Cargo Polska S.A.	
306	PL	RU-F, WK	DB Cargo Spedkol Sp. z o.o.	
307	PL	RU-F, WK	Ecco Rail Sp. z o.o.	
308	PL	RU-F, WK	Grupa Azoty "KOLTAR" Sp. z o.o.	
309	PL	RU-F, WK	JSW Logistics Spółka z ograniczoną odpowiedzialnością	
310	PL	RU-F, WK	Kopalnia Piasku kotlarnia S.A.	
311	PL	RU-F, WK	Lotos Kolej Sp. z o.o.	
312	PL	RU-F, WK	Lubelski Węgiel "Bogdanka" S.A.	
313	PL	RU-F, WK	Majkoltrans Sp. z o.o.	
314	PL	RU-F, WK	Moris Sp. z o.o.	
315	PL	RU-F, WK	PBS TRANSKOL SP. z o.o.	
316	PL	RU-F, WK	Pomorskie Przedsiębiorstwo Mechaniczno - Torowe sp. z o.o.	
317	PL	RU-F, WK	Przedsiębiorstwo Robót Torowych "TORREMS" Sp. z o.o.	
318	PL	RU-F, WK	Rail Polska Sp. z o.o.	
319	PL	RU-F, WK	SILVA LS SP.ZO.O.	
320	PL	RU-F, WK	Zakład Inżynierii Kolejowej Sp. z o.o.	
321	PL	RU-F, WK	Zakład Robót Komunikacyjnych - DOM w Poznaniu sp. z o.o.	
322	PL	RU-F, WK	ZUE S.A.	
323	PL	RU-P	"Koleje Mazowieckie - KM" sp. z o.o.	
324	PL	RU-P	Koleje Dolnośląskie S.A.	
325	PL	RU-P	Koleje Małopolskie sp. z o.o.	
326	PL	RU-P	Koleje Śląskie sp. z o.o.	
327	PL	RU-P	Łódzka Kolej Aglomeracyjna Sp. z o.o.	

329PLWKGATX Rail Poland Sp. z o.o.330PLWKLotos Kolej Sp. z o.o.331PLWKTankwagon Sp. z o. o.332PTIMInfraestruturas de Portugal333PTRU-FMedway Operador Ferroviario334PTRU-FTAKARGO - Transporte de Mercadorias SA335PTRU-PCP - Comboios de Portugal EPE336PTRU-PFERTAGUS, S.A.337PTWKADP Fertilizantes, S.A.338PTWKCIMPOR - SERVIÇOS, S.A.339PTWKCIMPOR - SERVIÇOS, S.A.340RORU-FETRAIL ROMANIA S.R.L440RORU-FENNA Transport BGD341RSRU-FENNA Transport BGD342SEIMTrafikverket343SERU-FSvensk Tågkraft AB344SERU-FTX Logistik AB345SERU-FSI AB346SERU-FSI AB347SERU-PSI AB348SEWKStena Recycling AB349SEWKRanswardGON AB350SIIMS2 Infrastruktura, do.o.351SIRU-FS2 Seriorni promet352SIMKAdria kombi d.o.o.353SKIMU. S. Stel Košice s.r.o354SKRU-FCE RSlovakia a.s.355SKRU-FCE RSlovakia a.s.356 <th>328</th> <th>PL</th> <th>WК</th> <th>Felbermayr Polska Sp z.o.o.</th> <th></th>	328	PL	WК	Felbermayr Polska Sp z.o.o.	
330PLWKLotos Kolej Sp. z o.o.331PLWKTankwagon Sp. z o.o.332PTIMInfraestruturas de Portugal333PTRU-FMedway Operador Ferroviario334PTRU-FTAKARGO - Transporte de Mercadorias SA335PTRU-PCP - Comboios de Portugal EPE336PTRU-PFERTAGUS, S.A.337PTWKADP Fertilizantes, S.A.338PTWKCIMPOR - SERVIÇOS, S.A.339PTWKTakargo, Transporte de Mercadorias, S.A.340RORU-FLTE-RAIL ROMANIA S.R.LLTE Slovakia s.r.o.341RSRU-FENNA Transport BGD342SEIMTrafikverket343SERU-FTX Logistik AB344SERU-FTX Logistik AB345SERU-FSi ABB346SERU-PSi ABB347SERU-PSi AB348SEWKTranswordgoon AB350SIIMSž Infrastruktura, d.o.o.351SIRU-FSŽ Tovorni promet.352SIWKAdria kombi d.o.o.353SKIMU.S. Steje Robice s.r.o354SKIMU.S. Steje Robice s.r.o355SKRU-FCD Cargo Slovakia356SKRU-FCD Cargo Slovakia a.s.357SKRU-FCD Cargo Slovakia a.s.358SKR				, ,	
331PLWKTankwagon Sp. z o. o.332PTIMInfraestruturas de Portugal333PTRU-FMedway Operador Ferroviario334PTRU-FMedway Operador Ferroviario335PTRU-FMedway Operador Ferroviario336PTRU-PCP - Comboios de Portugal EPE337PTRU-PFERTAGUS, S.A.338PTWKADP Fertilizantes, S.A.339PTWKCIMPOR - SERVIÇOS, S.A.340RORU-FLTE-RAIL ROMANIA S.R.LLTE Slovakia s.r.o.341RSRU-FENNA Transporte de Mercadorias, S.A.343SEIMTrafikverket344SERU-FSvensk Tågkraft AB344SERU-F,Green CargoWKStena Recycling ABElixTrain GmbH347SERU-PFilxBus Sverige AB348SEWKTrafixerktura, d.o.o.351SIIMSŽ Infrastruktura, d.o.o.351SIRU-FSŽ Tovorni promet352SIWKAdria kombi d.o.o.353SKIMU. S. Steel KoSice s.r.o354SKRU-FCD Cargo Slovakia355SKRU-FCD Cargo Slovakia356SKRU-FCD Cargo Slovakia357SKRU-FCD Cargo Slovakia358SKRU-FCD Cargo Slovakia a.s.359SKRU-FCENTRAL RAILLWAYS, a.s.	-				
332 PT IM Infraestruturas de Portugal 333 PT RU-F Medway Operador Ferroviario 334 PT RU-F TAKARGO - Transporte de Mercadorias SA 335 PT RU-P CP - Comboios de Portugal EPE 336 PT RU-P FERTAGUS, S.A. 337 PT WK ADP Fertilizantes, S.A. 338 PT WK CIMPOR - SERVIÇOS, S.A. 339 PT WK Takargo, Transporte de Mercadorias, S.A. 340 RO RU-F ETE-RAIL ROMANIA S.R.L LTE Slovakia s.r.o. 341 RS RU-F ENNA Transport BGD	-				
333 PT RU-F Medway Operador Ferroviario 334 PT RU-F TAKARGO - Transporte de Mercadorias SA 335 PT RU-P CP - Comboios de Portugal EPE 336 PT RU-P FERTAGUS, S.A. 337 PT WK ADP Fertilizantes, S.A. 338 PT WK CIMPOR – SERVIÇOS, S.A. 339 PT WK Takargo, Transporte de Mercadorias, S.A. 340 RO RU-F LTE-RAIL ROMANIA S.R.L LTE Slovakia s.r.o. 341 RS RU-F ENNA Transport BGD					
334PTRU-FTAKARGO - Transporte de Mercadorias SA335PTRU-PCP - Combolos de Portugal EPE336PTRU-PFERTAGUS, S.A.337PTWKADP Fertilizantes, S.A.338PTWKCIMPOR - SERVIÇOS, S.A.339PTWKCIMPOR - SERVIÇOS, S.A.340RORU-FLTE-RAIL ROMANIA S.R.LLTE Slovakia s.r.o.341RSRU-FENNA Transport BGD342SEIMTrafikverket343SERU-FStensk Tågkraft AB344SERU-FTX Logistik AB345SERU-FTX Logistik AB346SERU-PFlikBus Sverige ABFlixTrain GmbH347SERU-PSJ AB348SEWKStena Recycling AB349SEWKStena Recycling AB349SEWKAdria kombi d.o.o.350SIIMSŽ Infrastruktura, d.o.o.351SKIMRailways of the Slovak Republic - Železnice352SKRU-FCD Cargo Slovakia354SKRU-FCER Slovakia a.s.355SK <ru-f< td="">CER Slovakia a.s.356SK<ru-f< td="">CER Slovakia a.s.357SK<ru-f< td="">DKG s.r.o.360SK<ru-f< td="">LTE Slovakia a.s.351SK<ru-f< td="">DKORAIL, a.s.353SK<ru-f< td="">LTE S</ru-f<></ru-f<></ru-f<></ru-f<></ru-f<></ru-f<>					
335PTRU-PCP - Comboios de Portugal EPE336PTRU-PFERTAGUS, S.A.337PTWKADP Fertilizantes, S.A.338PTWKCIMPOR - SERVIÇOS, S.A.339PTWKTakargo, Transporte de Mercadorias, S.A.340RORU-FLTE-RAIL ROMANIA S.R.LLTE Slovakia s.r.o.341RSRU-FENNA Transport BGD342SEIMTrafikverket343SERU-FSvensk Tågkraft AB344SERU-FTX Logistik AB345SERU-FFixBus Sverige AB346SERU-PFlixBus Sverige AB347SERU-PSJ AB348SEWKStena Recycling AB349SEWKTRANSWAGGON AB350SIIMSŽ Infrastruktura, d.o.o.351SIRU-FCO Cargo Slovakia352SIIMN. S. Steel Košice s.r.o353SKIMU. S. Steel Košice s.r.o354SKRU-FCERTRAL RAILLWAYS, a.s.355SK <ru-f< td="">CD Cargo Slovakia356SK<ru-f< td="">CERTRAL RAILLWAYS, a.s.357SK<ru-f< td="">LTE Slovakia s.r.o.360SK<ru-f< td="">LTE Slovakia s.r.o.361SK<ru-f< td="">NZ FAILs.r.o.363SK<ru-f< td="">NZ FAILs.r.o.363SK<ru-f< td="">NZ RAIL.s.r.o.</ru-f<></ru-f<></ru-f<></ru-f<></ru-f<></ru-f<></ru-f<>					
336 PT RU-P FERTAGUS, S.A. 337 PT WK ADP Fertilizantes, S.A. 338 PT WK CIMPOR – SERVIÇOS, S.A. 339 PT WK Takargo, Transporte de Mercadorias, S.A. 340 RO RU-F LTE-RAIL ROMANIA S.R.L LTE Slovakia s.r.o. 341 RS RU-F ENA Transport BGD					
337PTWKADP Fertilizantes, S.A.338PTWKCIMPOR - SERVIÇOS, S.A.339PTWKTakargo, Transporte de Mercadorias, S.A.340RORU-FLTE-RAIL ROMANIA S.R.LLTE Slovakia s.r.o.341RSRU-FENNA Transport BGD		PT		č	
338PTWKCIMPOR - SERVIÇOS, S.A.339PTWKTakargo, Transporte de Mercadorias, S.A.340RORU-FLTE-RAIL ROMANIA S.R.LLTE Slovakia s.r.o.341RSRU-FENNA Transport BGD	336	PT	RU-P	FERTAGUS, S.A.	
339PTWKTakargo, Transporte de Mercadorias, S.A.340RORU-FLTE-RAIL ROMANIA S.R.LLTE Slovakia s.r.o.341RSRU-FENNA Transport BGD	337	PT	WK	ADP Fertilizantes, S.A.	
340RORU-FLTE-RAIL ROMANIA S.R.LLTE Slovakia s.r.o.341RSRU-FENNA Transport BGD	338	PT	WK	CIMPOR – SERVIÇOS, S.A.	
341RSRU-FENNA Transport BGD342SEIMTrafikverket343SERU-FSvensk Tågkraft AB344SERU-FTx Logistik AB345SERU-F, WKGreen Cargo346SERU-PFlixBus Sverige ABFlixTrain GmbH347SERU-PSJ AB348SEWKStena Recycling ABFlixTrain GmbH349SEWKTRANSWAGGON ABSE350SIIMSŽ Infrastruktura, d.o.o.SE351SIRU-FSŽ Tovorni prometSE352SIWKAdria kombi d.o.o.SE353SKIMU. S. Steel Košice s.r.oSE354SKRU-FCD Cargo SlovakiaSE355SKRU-FCENTRAL RAILLWAYS, a.s.SE358SKRU-FCENTRAL RAILLWAYS, a.s.SE359SKRU-FDMG s. r. o.SE360SKRU-FLOKORAIL, a.s.SE363SKRU-FLOKORAIL, a.s.SE363SKRU-FNZ RAIL.s.r.o.LTE Slovakia s.r.o.	339	PT	WK	Takargo, Transporte de Mercadorias, S.A.	
342SEIMTrafikverket343SERU-FSvensk Tågkraft AB344SERU-FTX Logistik AB345SERU-F, WKGreen Cargo346SERU-PFlixBus Sverige ABFlixTrain GmbH347SERU-PSJ AB348SEWKStena Recycling ABFlixTrain GmbH349SEWKStena Recycling ABSE350SIIMSŽ Infrastruktura, d.o.o.SE351SIRU-FSŽ Tovorni prometSE352SIWKAdria kombi d.o.o.SE353SKIMU. S. Steel Košice s.r.oSI354SKRU-FCD Cargo SlovakiaSE355SKRU-FCER Slovakia a.s.SE358SKRU-FDMG s. r. o.SE359SKRU-FLOKORAIL, a.s.SE361SKRU-FLOKORAIL, a.s.SE363SKRU-FNZ RAILS.r.o.LTE Slovakia s.r.o.	340	RO	RU-F	LTE-RAIL ROMANIA S.R.L	LTE Slovakia s.r.o.
343SERU-FSvensk Tågkraft AB344SERU-FTX Logistik AB345SERU-F, WKGreen Cargo346SERU-PFlixBus Sverige ABFlixTrain GmbH347SERU-PSJ AB348SEWKStena Recycling ABStena349SEWKTRANSWAGGON ABStena Recycling AB350SIIMSŽ Infrastruktura, d.o.o.351SIRU-FSŽ Tovorni promet352SIWKAdria kombi d.o.o.353SKIMRailways of the Slovak Republic - Železnice Slovenskej republiky354SKIMU. S. Steel Košice s.r.o355SKRU-FCD Cargo Slovakia356SKRU-FCER Slovakia a.s.357SKRU-FDMG s. r. o.358SKRU-FLOKORALL, a.s.360SKRU-FLOKORALL, a.s.361SKRU-FLTE Slovakia s.r.o.363SKRU-FNZ RAILS.r.o.	341	RS	RU-F	ENNA Transport BGD	
344SERU-FTX Logistik AB345SERU-F, WKGreen Cargo346SERU-PFlixBus Sverige ABFlixTrain GmbH347SERU-PSJ AB348SEWKStena Recycling AB349SEWKTRANSWAGGON AB350SIIMSŽ Infrastruktura, d.o.o.351SIRU-FSŽ Tovorni promet352SIWKAdria kombi d.o.o.353SKIMRailways of the Slovak Republic - Železnice Slovenskej republiky354SKIMU. S. Steel Košice s.r.o355SKRU-FCD Cargo Slovakia356SKRU-FCER Slovakia a.s.357SKRU-FDMG s. r. o.358SKRU-FLOKORAIL, a.s.360SKRU-FLTE Slovakia s.r.o.361SKRU-FITE Slovakia s.r.o.363SKRU-FNZ RAIL.s.r.o.	342	SE	IM	Trafikverket	
345SERU-F, WKGreen Cargo346SERU-PFlixBus Sverige ABFlixTrain GmbH347SERU-PSJ AB348348SEWKStena Recycling AB349349SEWKTRANSWAGGON AB350350SIIMSŽ Infrastruktura, d.o.o.351351SIRU-FSŽ Tovorni promet352352SIWKAdria kombi d.o.o.353353SKIMRailways of the Slovak Republic - Železnice Slovenskej republiky354SKIMU. S. Steel Košice s.r.o355SKRU-FCD Cargo Slovakia356SKRU-FCENTRAL RAILLWAYS, a.s.357SKRU-FDMG s. r. o.359SKRU-FLDKORAIL, a.s.360SKRU-FLDKORAIL, a.s.361SKRU-FNZ RAILS.r.o.363SKRU-FNZ RAILS.r.o.	343	SE	RU-F	Svensk Tågkraft AB	
345SEWKGreen Cargo346SERU-PFlixBus Sverige ABFlixTrain GmbH347SERU-PSJ AB348SEWKStena Recycling AB349SEWKTRANSWAGGON AB350SIIMSŽ Infrastruktura, d.o.o.351SIRU-FSŽ Tovorni promet352SIWKAdria kombi d.o.o.353SKIMRailways of the Slovak Republic - Železnice Slovenskej republiky354SKIMU. S. Steel Košice s.r.o355SKRU-FCD Cargo Slovakia356SKRU-FCENTRAL RAILLWAYS, a.s.358SKRU-FDMG s. r. o.359SKRU-FLOKORAIL, a.s.361SKRU-FLTE Slovakia s.r.o.LTE Slovakia s.r.o.363SKRU-FNZ RAIL.s.r.o.LTE Slovakia s.r.o.	344	SE	RU-F	TX Logistik AB	
347SERU-PSJ AB348SEWKStena Recycling AB349SEWKTRANSWAGGON AB350SIIMSŽ Infrastruktura, d.o.o.351SIRU-FSŽ Tovorni promet352SIWKAdria kombi d.o.o.353SKIMRailways of the Slovak Republic - Železnice Slovenskej republiky354SKIMU. S. Steel Košice s.r.o355SKRU-FCD Cargo Slovakia356SKRU-FCENTRAL RAILLWAYS, a.s.357SKRU-FCER Slovakia a.s.358SKRU-FDMG s. r. o.360SKRU-FLOKORAIL, a.s.361SKRU-FLTE Slovakia s.r.o.362SKRU-FMETRANS /Danubia/, a.s.363SKRU-FNZ RAILs.r.o.	345	SE	-	Green Cargo	
348SEWKStena Recycling AB349SEWKTRANSWAGGON AB350SIIMSŽ Infrastruktura, d.o.o.351SIRU-FSŽ Tovorni promet352SIWKAdria kombi d.o.o.353SKIMRailways of the Slovak Republic - Železnice Slovenskej republiky354SKIMU. S. Steel Košice s.r.o355SKRU-FCD Cargo Slovakia356SKRU-FCENTRAL RAILLWAYS, a.s.357SKRU-FDMG s. r. o.359SKRU-FLOKORAIL, a.s.360SKRU-FLOKORAIL, a.s.361SKRU-FITE Slovakia s.r.o.363SKRU-FNZ RAIL.s.r.o.	346	SE	RU-P	FlixBus Sverige AB	FlixTrain GmbH
349SEWKTRANSWAGGON AB350SIIMSŽ Infrastruktura, d.o.o.351SIRU-FSŽ Tovorni promet352SIWKAdria kombi d.o.o.353SKIMRailways of the Slovak Republic - Železnice Slovenskej republiky354SKIMU. S. Steel Košice s.r.o355SKRU-FCD Cargo Slovakia356SKRU-FCD Cargo Slovakia357SKRU-FCENTRAL RAILLWAYS, a.s.358SKRU-FDMG s. r. o.359SKRU-FLOKORAIL, a.s.360SKRU-FLOKORAIL, a.s.361SKRU-FMETRANS / Danubia/, a.s.363SKRU-FNETRANS / Danubia/, a.s.	347	SE	RU-P	SJ AB	
350SIIMSŽ Infrastruktura, d.o.o.351SIRU-FSŽ Tovorni promet352SIWKAdria kombi d.o.o.353SKIMRailways of the Slovak Republic - Železnice Slovenskej republiky354SKIMU. S. Steel Košice s.r.o355SKRU-FCD Cargo Slovakia356SKRU-FCENTRAL RAILLWAYS, a.s.357SKRU-FCER Slovakia a.s.358SKRU-FDMG s. r. o.359SKRU-FLOKORAIL, a.s.360SKRU-FLTE Slovakia s.r.o.361SKRU-FLTE Slovakia s.r.o.363SKRU-FNZ RAILS.r.o.	348	SE	WK	Stena Recycling AB	
351SIRU-FSŽ Tovorni promet352SIWKAdria kombi d.o.o.353SKIMRailways of the Slovak Republic - Železnice Slovenskej republiky354SKIMU. S. Steel Košice s.r.o355SKRU-FCD Cargo Slovakia356SKRU-FCENTRAL RAILLWAYS, a.s.357SKRU-FCER Slovakia a.s.358SKRU-FDMG s. r. o.359SKRU-FLOKORAIL, a.s.360SKRU-FLTE Slovakia s.r.o.361SKRU-FLTE Slovakia s.r.o.362SKRU-FMETRANS /Danubia/, a.s.363SKRU-FNZ RAIL.s.r.o.	349	SE	WK	TRANSWAGGON AB	
352SIWKAdria kombi d.o.o.353SKIMRailways of the Slovak Republic - Železnice Slovenskej republiky354SKIMU. S. Steel Košice s.r.o355SKRU-FCD Cargo Slovakia356SKRU-FCENTRAL RAILLWAYS, a.s.357SKRU-FCER Slovakia a.s.358SKRU-FDMG s. r. o.359SKRU-FHSL-Logistik s.r.o.360SKRU-FLOKORAIL, a.s.361SKRU-FLTE Slovakia s.r.o.362SKRU-FMETRANS /Danubia/, a.s.363SKRU-FNZ RAIL.s.r.o.	350	SI	IM	SŽ Infrastruktura, d.o.o.	
353SKIMRailways of the Slovak Republic - Železnice Slovenskej republiky354SKIMU. S. Steel Košice s.r.o355SKRU-FCD Cargo Slovakia356SKRU-FCENTRAL RAILLWAYS, a.s.357SKRU-FCER Slovakia a.s.358SKRU-FDMG s. r. o.359SKRU-FHSL-Logistik s.r.o.360SKRU-FLOKORAIL, a.s.361SKRU-FLTE Slovakia s.r.o.362SKRU-FMETRANS /Danubia/, a.s.363SKRU-FNZ RAIL.s.r.o.	351	SI	RU-F	SŽ Tovorni promet	
353SKIMSlovenskej republiky354SKIMU. S. Steel Košice s.r.o355SKRU-FCD Cargo Slovakia356SKRU-FCENTRAL RAILLWAYS, a.s.357SKRU-FCER Slovakia a.s.358SKRU-FDMG s. r. o.359SKRU-FHSL-Logistik s.r.o.360SKRU-FLOKORAIL, a.s.361SKRU-FLTE Slovakia s.r.o.362SKRU-FMETRANS /Danubia/, a.s.363SKRU-FNZ RAIL.s.r.o.	352	SI	WK	Adria kombi d.o.o.	
355SKRU-FCD Cargo Slovakia356SKRU-FCENTRAL RAILLWAYS, a.s.357SKRU-FCER Slovakia a.s.358SKRU-FDMG s. r. o.359SKRU-FHSL-Logistik s.r.o.360SKRU-FLOKORAIL, a.s.361SKRU-FLTE Slovakia s.r.o.362SKRU-FMETRANS /Danubia/, a.s.363SKRU-FNZ RAIL.s.r.o.	353	SK	IM		
356SKRU-FCENTRAL RAILLWAYS, a.s.357SKRU-FCER Slovakia a.s.358SKRU-FDMG s. r. o.359SKRU-FHSL-Logistik s.r.o.360SKRU-FLOKORAIL, a.s.361SKRU-FLTE Slovakia s.r.o.362SKRU-FMETRANS /Danubia/, a.s.363SKRU-FNZ RAIL.s.r.o.	354	SK	IM	U. S. Steel Košice s.r.o	
357SKRU-FCER Slovakia a.s.358SKRU-FDMG s. r. o.359SKRU-FHSL-Logistik s.r.o.360SKRU-FLOKORAIL, a.s.361SKRU-FLTE Slovakia s.r.o.362SKRU-FMETRANS /Danubia/, a.s.363SKRU-FNZ RAIL.s.r.o.	355	SK	RU-F	CD Cargo Slovakia	
358SKRU-FDMG s. r. o.359SKRU-FHSL-Logistik s.r.o.360SKRU-FLOKORAIL, a.s.361SKRU-FLTE Slovakia s.r.o.362SKRU-FMETRANS /Danubia/, a.s.363SKRU-FNZ RAIL.s.r.o.	356	SK	RU-F	CENTRAL RAILLWAYS, a.s.	
359SKRU-FHSL-Logistik s.r.o.360SKRU-FLOKORAIL, a.s.361SKRU-FLTE Slovakia s.r.o.LTE Slovakia s.r.o.362SKRU-FMETRANS /Danubia/, a.s.LTE Slovakia s.r.o.363SKRU-FNZ RAIL.s.r.o.LTE Slovakia s.r.o.	357	SK	RU-F	CER Slovakia a.s.	
360SKRU-FLOKORAIL, a.s.361SKRU-FLTE Slovakia s.r.o.LTE Slovakia s.r.o.362SKRU-FMETRANS /Danubia/, a.s.LTE Slovakia s.r.o.363SKRU-FNZ RAIL.s.r.o.Image: Constraint of the second	358	SK	RU-F	DMG s. r. o.	
361SKRU-FLTE Slovakia s.r.o.LTE Slovakia s.r.o.362SKRU-FMETRANS /Danubia/, a.s.LTE Slovakia s.r.o.363SKRU-FNZ RAIL.s.r.o.LTE Slovakia s.r.o.	359	SK	RU-F	HSL-Logistik s.r.o.	
362 SK RU-F METRANS /Danubia/, a.s. 363 SK RU-F NZ RAIL.s.r.o.	360	SK	RU-F	LOKORAIL, a.s.	
363 SK RU-F NZ RAIL.s.r.o.	361	SK	RU-F	LTE Slovakia s.r.o.	LTE Slovakia s.r.o.
	362	SK	RU-F	METRANS /Danubia/, a.s.	
364 SK BIJ-E Bail Cargo Carrier Slovakia s r o	363	SK	RU-F	NZ RAIL.s.r.o.	
	364	SK	RU-F	Rail Cargo Carrier Slovakia s.r.o.	

365	SK	RU-F	Railtrans international, a.s.	
366	SK	RU-F	RAILTRANS LOGISTICS, a.s.	
367	SK	RU-F	Retrack Slovakia s.r.o	
368	SK	RU-F	TSS Grade	
369	SK	RU-F	Železničná spoločnosť Cargo Slovakia, a.s.	
370	SK	RU-F, RU- P	RegioJet a.s.	
371	SK	RU-F, WK	Hornonitrianske Bane zamestnanecká, akciová spoločnosť	
372	SK	RU-F, WK	PKP CARGO INTERNATIONAL SK a.s.	
373	SK	RU-F, WK	Prvá Slovenská železničná, akciová spoločnosť	
374	SK	WK	Cargo Wagon, a.s.	
375	SK	WK	Duslo, a.s.	
376	SK	WK	EEWS, spol. s r. o.	
377	SK	WK	Felbermayr Slovakia s.r.o.	
378	SK	WK	Railtrans Wagon, s.r.o	
379	TR	WK	TRANSWAGGON Vagon Isletmeleri Ltd. Sti.	

Nr.	Member State	Type of Company	Company name	Reporting Entity
1	AT	RU-F	Rail Cargo Austria AG	
2	AT	RU-F	WLC - Wiener Lokalbahnen Cargo GmbH	
3	AT	WK	Rail Cargo Austria AG	
4	BE	RU-F	Lineas NV	
5	BE	RU-P	THI Factory SA	
6	BE	WK	Lineas NV	
7	СН	WK	WASCOSA AG	
8	CZ	IM	KŽC Doprava, s.r.o.	
9	CZ	IM	PDV RAILWAY a.s.	
10	CZ	IM	Vítkovická doprava a.s.	
11	CZ	RU-F	AWT ROSCO a.s.	
12	CZ	RU-F	KŽC Doprava, s.r.o.	
13	CZ	RU-F	Rabbit Rail s.r.o.	
14	CZ	RU-F	TORAMOS s.r.o.	
15	CZ	RU-F	WTT, s.r.o.	
16	CZ	RU-P	KŽC Doprava, s.r.o.	
17	CZ	WK	AWT ROSCO a.s.	
18	CZ	WK	EP Cargo Invest	
19	CZ	WK	Rail Cargo Operator - CSKD s.r.o.	
20	CZ	WK	Vápenka Čertovy schody a.s.	
21	DE	IM	Hafen Krefeld GmbH & Co. KG	
22	DE	IM	Stadtwerke Schweinfurt GmbH	
23	DE	RU-F	Hafen Krefeld GmbH & Co. KG	
24	DE	RU-F	LOCON Logistik & Consulting AG	
25	DE	RU-F	Rail Cargo Carrier Germany	
26	DE	WK	Rail Cargo Carrier Germany	
27	FI	IM	Finnish Traffic Intrastructure Agency	
28	FI	RU-F	Operail Finland Oy	
29	FR	RU-F	Lineas France	Lineas NV
30	FR	WK	ERMEWA	
31	FR	WK	Lineas France	Lineas NV
32	GR	IM	ΟΡΓΑΝΙΣΜΟΣ ΣΙΔΗΡΟΔΡΟΜΩΝ ΕΛΛΑΔΟΣ	
33	IT	IM	EAV srl	
34	IT	RU-F	Adriafer srl	
35	IT	RU-F	Interporto Servizi Cargo SpA	
36	IT	RU-F	Rail Cargo Carrier Italy	

ANNEX 3: RESPONSES CONTACT LIST 2022

Page 71 of 72

	-	-		-
37	ІТ	RU-P	Italo Spa	
38	IT	RU-P	Rail Cargo Carrier Italy	
39	IT	RU-P	SAD - Trasporto Locale SpA	
40	IT	RU-P	TRENORD SRL	
41	NL	RU-F	Rail2U	Lineas NV
42	NL	RU-F	Railexperts BV	
43	NL	RU-F	Shunter Tractie	
44	NL	RU-F	VTR Rail	Lineas NV
45	NL	RU-P	Railexperts BV	
46	NL	WK	Rail2U	Lineas NV
47	NL	WK	VTR Rail	Lineas NV
48	PL	RU-F	CARGO Master Sp. z o.o.	
49	PL	RU-F	Dolnośląskie Przedsiębiorstwo Napraw Infrastruktury Komunikacyjnej "DOLKOM" Sp. z o. o.	
50	PL	RU-F	ORLEN KolTrans S.A.	
51	PL	RU-F	TORPOL S.A.	
52	PL	RU-F	Track Tec Rail sp. z o.o.	
53	PL	RU-P	CARGO Master Sp. z o.o.	
54	PL	WК	Dolnośląskie Przedsiębiorstwo Napraw Infrastruktury Komunikacyjnej "DOLKOM" Sp. z o. o.	
55	PL	WK	ORLEN KolTrans S.A.	
56	PL	WK	TORPOL S.A.	
57	RO	IM	CFR	
58	RO	RU-P	SC INTERREGIONAL CALATORI SRL	
59	SI	RU-F	ENNA Transport SI d.o.o.	
60	SK	RU-F	I.G.Rail, s.r.o.	